



## Bupleuri radix for Acute Uncomplicated Respiratory Tract Infection: A Systematic Review of Randomized Controlled Trials

Li-Jiao Yan<sup>1</sup>, Zhi-Jie Wang<sup>2</sup>, Min Fang<sup>1</sup>, Hui-Di Lan<sup>1,3</sup>, Michael Moore<sup>4</sup>, Merlin Willcox<sup>4</sup>, Jeanne Trill<sup>4</sup>, Xiao-Yang Hu<sup>4,5</sup>\* and Jian-Ping Liu<sup>1</sup>\*

<sup>1</sup>Centre for Evidence-Based Chinese Medicine, Beijing University of Chinese Medicine, Beijing, China, <sup>2</sup>Department of Oncology, Shanxi Provincial Hospital of Traditional Chinese Medicine, Shanxi, China, <sup>3</sup>Ruikang Hospital Affiliated to Guangxi University of Chinese Medicine, Nanning, China, <sup>4</sup>Primary Care and Population Sciences, Faculty of Medicine, University of Southampton, Southampton, United Kingdom, <sup>5</sup>Research Design Service South Central, National Institute of Health Research, Southampton, United Kingdom

#### **OPEN ACCESS**

#### Edited by:

Michael Heinrich, University College London, United Kingdom

#### Reviewed by:

Weihong Cong, China Academy of Chinese Medical Sciences, China Qinxiu Zhang, Chengdu University of Traditional Chinese Medicine, China

#### \*Correspondence:

Jian-Ping Liu Liujp@bucm.edu.cn Xiao-Yang Hu X.hu@soton.ac.uk

#### Specialty section:

This article was submitted to Ethnopharmacology, a section of the journal Frontiers in Pharmacology

Received: 30 September 2021 Accepted: 28 December 2021 Published: 04 February 2022

#### Citation

Yan L-J, Wang Z-J, Fang M, Lan H-D, Moore M, Willcox M, Trill J, Hu X-Y and Liu J-P (2022) Bupleuri radix for Acute Uncomplicated Respiratory Tract Infection: A Systematic Review of Randomized Controlled Trials. Front. Pharmacol. 12:787084. doi: 10.3389/fphar.2021.787084 **Objective:** To evaluate the efficacy, clinical effectiveness, and safety of the Chinese herb *Bupleuri radix* for the treatment of acute uncomplicated respiratory tract infections (ARTIs).

**Methods:** Four English and four Chinese databases were searched from their inception to June 2021. Randomized controlled trials (RCTs) assessing therapeutic effects of *Bupleuri radix* on ARTI were eligible for inclusion. The risk of bias for each trial was assessed using the Cochrane Risk of Bias Tool 2.0. RevMan 5.4 software was used for data analyses with effects estimated as risk ratios (RR) or mean differences (MD) with 95% confidence intervals (CI). The certainty of the evidence was assessed using the online GRADEpro tool.

Results: Seven randomized trials involving 910 patients with acute upper respiratory tract infection (AURTI) were included. The review identified Bupleuri radix agents with four administration routes (oral, acupoint injection, intramuscular injection, nebulized inhalation). Bupleuri radix acupoint injection compared with placebo showed statistically significant effects in reducing fever resolution time (MD: -33.32 h, 95%CI: -35.71, -30.93), and in increasing the proportion of participants with fever resolved within 48 h from treatment onset (RR: 14, 95%CI: 1.96, 99.94). Bupleuri radix acupoint injection combined with usual care is more effective in reducing the temperature at day 1 from treatment onset (MD: -1.00°C, 95%CI: -1.19, -0.81) compared with usual care alone. Bupleuri radix pills showed similar antipyretic effects to acetaminophen. However, Bupleuri radix intramuscular injection plus vitamins failed to demonstrate an effect in reducing fever, when compared with ribavirin plus vitamins. It suggested that oral administration of Bupleuri radix solution for injections, pills, and Bupleuri radix decoction have a similar effect on improving global AURTI symptoms including two key symptoms (nasal discharge and cough), when compared with usual care alone. Only two trials reported whether or not there were any AEs and found no occurrence of adverse events in the herbal group.

**Conclusion:** Low-certainty or very low-certainty evidence demonstrated that *Bupleuri* radix (solution for injections and pills) has an antipyretic effect on febrile patients with

1

AURTI, but it has no effect on other AURTI symptoms. However, these findings need to be further confirmed by well-designed clinical trials with adequate sample sizes.

**Systematic** review registration: (https://www.crd.york.ac.uk/prospero/#recordDetails), PROSPERO registration number: CRD42021234066.

Keywords: bupleuri radix, herbal medicine, Chinese herbal medicine, acute respiratory tract infection, systematic-review

#### INTRODUCTION

Acute uncomplicated respiratory tract infections (ARTIs) involve both upper and lower airways; they include the common cold, influenza, otitis media, sinusitis, tonsillitis, laryngitis, pharyngitis, and bronchitis (Acute, 1998). Symptoms include nasal congestion and discharge, sneezing, sore throat, cough, sputum production, shortness of breath, chest pain, earache, and fever (Acute, 1998). Generally, typical common colds are self-limiting and last 7-10 days, whereas acute (rhino)sinusitis can last for up to 4 weeks (Acute, 1998). On average, acute bronchitis takes 3 weeks to resolve (NICE, N.I.f.H.a.C.E, 2010). ARTI is one of the most common reasons for primary care consultations. Treatments for ARTI are mainly symptomatic, and often include antipyretics, mucolytics, expectorants, decongestants, educational interventions. Although predominantly viral infections and antibiotics show little benefit in symptom improvement for ARTI, antibiotics are frequently prescribed in primary care settings (Pouwels et al., 2018). Antimicrobial resistance (AMR) is an evolving major global threat to public health (Limmathurotsakul et al., 2019). The marginal benefit of antibiotics for ARTI is outweighed by increasing AMR and common adverse reactions leading to unnecessary increases in healthcare costs (Gonzales et al., 2001; Naylor et al., 2019). However, many patients believe in antibiotics and want a prescription (Cabral et al., 2015). Findings also suggest that many patients and doctors are willing to consider alternatives (Soilemezi et al., 2020; Willcox et al., 2020). Research is warranted to explore other alternatives that may offer symptomatic relief and reduce unnecessary antibiotic prescribing for ARTI.

The Chinese herb Chai hu (*Bupleuri radix*) is derived from the dried roots of *Bupleurum* L. There are approximately 200 genera and 2,500 species in different regions and herbal markets (Huang et al., 2017). Most notably the roots of *Bupleurum chinense* DC, *Bupleurum scorzonerifolium* Willd (China), and *Bupleurum falcatum* L (Japan) are commonly used in Traditional Chinese Medicine (TCM) and Kampo medicine.

With a 2000-years medicinal history, *Bupleuri radix* is believed to be one of the most important herbal medicines in China. The earliest record of *Bupleuri radix* in China appeared in the Divine Farmer's Classic of Materia Medica (Han dynasty, 202 BC ~ 220 AD) (Chen and Chen, 2004). Since then, *Bupleuri radix*, as an ingredient alone (Fang and Zhang, 2003) and within particular formulations (such as Chaihuang granule (Zhu et al., 2017)), has been widely used for the treatment of ARTIs in China, Japan, Korea, as well as other countries (Wyk and Wink, 2004; Klein et al., 2012; Yang et al., 2017). *Bupleuri radix* is often processed into pieces for easy use, but since the 1940s,

*Bupleuri radix* injection has been formulated using steam distillation of the volatile oils from the herb. This is for treating influenza, the common cold, and malaria. With more recent developments of TCM, other *Bupleuri radix* preparations have been developed, such as pills and nasal sprays.

There is encouraging evidence demonstrating the potential mechanism for the effects of Bupleuri radix for ARTI. The active constituents of Bupleuri radix comprise mainly triterpenoid saponins, flavonoids, and essential oil (Yang et al., 2017). They possess anti-inflammatory activity by inhibiting some inflammation-associated cytokines, proteins, and enzymes, and regulating inflammation-related signal pathways. For example, the crude polysaccharides (80 mg/kg) isolated from the roots of Bupleurum chinense DC. significantly attenuated lung injury by inhibiting the activity of myeloperoxidase (MPO), reducing the production of tumor necrosis factor-a (TNF-α) in the bronchoalveolar lavage fluid (BALF) and of NO in serum (Xie et al., 2012). Bupleuri radix demonstrates antipyretic effects via adjustment of intracellular level of cyclic adenosine monophosphate (cAMP) and synthesis and exudation of arginine vasopressin (AVP). Bupleuri radix (5 ml/kg, 2.5 ml/kg, injection and 1.25 ml/kg) significantly reduce the body temperature of rats (in the lipopolysaccharide fever model), and the dose-effect relationship is significant (Gao et al., 2012). It has also been shown to be effective against human coronavirus and influenza A virus through interference in the early stage of viral replication, such as absorption and penetration, and attenuating aberrant pro-inflammatory cytokine production in vitro (Yang et al., 2017). The ethanol extract of Bupleurum chinense DC. exerted a remarkable bacteriostatic effect on the Gram-negative microorganism Helicobacter pylori in vitro (Gao et al., 2012). The bioactive minimum inhibitory concentration (MIC) value was 60 µg/ml (Li et al., 2005). However, the toxic effects of Bupleuri radix in clinical applications have been gradually reported, especially for the preparation of Bupleuri radix injection. It has been implicated in multiple cases of acute hepatitis both as an ingredient alone and within a particular formulation "Xiao-Chai-Hu-Tang" (also known as Syo-Saiko-To in Japanese) (Itoh et al., 1995). A systematic review conducted in 2010 identified 203 ADR/AE cases in patients using Radix Bupleuri injection, such as anaphylactic shock, acute hepatitis, and acute hepatic necrosis, and for most intramuscular cases, ADR/AE happened within 30 min from injection (Kong et al., 2010). However, there is uncertainty about the side effects of other preparations of Bupleuri radix. Moreover, the Ministry of Health revised the Standards of

Bupleuri radix injection (Administration, S.F.a.D., 2012) in 2011, which require it not to exceed 60 µg furfural (one of the main harmful ingredients) per 1 ml of the product. So far, there is uncertainty about the safety of Bupleuri Radix injection which follows the new standards.

#### **OBJECTIVES**

This systematic review aims to evaluate the efficacy, clinical effectiveness, and safety of *Bupleuri radix* for the treatment of ARTI in randomized controlled trials (RCTs).

#### **METHODS**

## Criteria for Considering Studies for This Review

Types of Studies

All RCTs were eligible for inclusion.

#### Types of Participants

Trials with patients of any age, with either an ARTI diagnosis or symptoms of ARTI, were included. Diagnoses of ARTI included the common cold, influenza, rhinosinusitis, laryngitis, tonsillitis, pharyngitis, croup, acute otitis media, bronchitis, and acute exacerbations of chronic obstructive pulmonary disease (AECOPD). Symptoms of ARTI were defined as having symptoms such as cough, sore throat, fever, runny nose, and discolored sputum for less than 4 weeks (King et al., 2015).

We excluded any condition for which a specific therapy was recommended, such as streptococcal infections, pneumonia, diphtheria, tuberculosis, infections in immunocompromised, or any life-threatening condition. Also, studies restricted to patients with underlying chronic disease, such as asthma, or any other condition potentially impacting on the management and outcome of ARTI were not included.

#### Types of Interventions

Any form of preparation of *Bupleuri radix*, as monotherapy was included. Trials were included irrespective of the route of administration, e.g. oral, intramuscular injection or acupoint injection, or topical use. A preparation prescribed alone or as an adjunct treatment was only relevant if *Bupleuri radix* could be isolated as the intervention. Other treatments were permitted, such as additional symptomatic treatment, but this needed to follow national guidelines, and needed to be the same in both intervention and control groups. *Bupleuri radix* combined with other TCM therapies such as acupuncture were excluded.

#### Types of Control

No intervention, placebo; usual care such as antipyretics, antivirals, antibiotics, anti-inflammatories, steroids, or corticosteroids were included.

#### **Prespecified Outcomes Included**

Primary outcomes:

- 1) Change in global symptoms, which is measured as time to complete resolution of global symptoms (in days) or the proportion of patients resolved at a predefined time.
- 2) Change in some key symptoms (e.g. fever, cough, and sore throat), which measured as time to complete resolution of symptoms (in days), or the proportion of patients with symptoms resolved at a predefined time.

Secondary outcomes:

- 1) Need for antibiotics at follow-up.
- 2) Days off work or school.
- 3) Length of hospitalization.
- 4) Adverse events (AEs): These included any anaphylactic, allergic reactions, hypersensitivity reactions, or complications of taking *Bupleuri radix*. Information regarding AEs due to interactions of *Bupleuri radix* either as a monotherapy or in combination with other remedies, as well as potential interactions with medications for patients with comorbidities was collected.

We defined serious AEs according to the International Council on Harmonization of Technical Requirements for Registration of Pharmaceuticals for Human Use (ICH) guidelines as any event that leads to death, is life-threatening, requires hospitalization, or leads to persistent or significant disability, or leads to abnormal laboratory results such as liver or renal function tests (ICH, T.I.C.f.H., 1994).

#### **Search Methods for Identification of Studies**

A wide range of sources were searched (by LJY and MF) to find both published and unpublished studies via the following electronic databases and grey literature sources from their inception to June 2021. The major Chinese electronic databases included China national knowledge infrastructure (CNKI), Chinese Scientific Journal Database (VIP), Chinese BioMedical Literature Database (Sinomed), and Wanfang Database (Wanfang). The international databases searched were: PubMed, the Cochrane Library (Issue 6), Embase, Allied, and Complementary Medicine Database, Web of Science, and trial registries via ClinicalTrials. The references of all identified reviews or clinical trials were searched for additional studies.

Search terms included "Bupleuri radix" AND "respiratory tract infection" AND "randomized controlled trials". Additional search terms and strategies in different languages with different databases are listed in the **Supplementary Material** search strategy.

No language restrictions were applied.

#### **Study Selection and Data Extraction**

All titles and abstracts of studies retrieved from the electronic searches were reviewed by two authors (LJY and MF), who selected the relevant articles by title and abstract. Full-texts of each publication were independently reviewed by the two authors to determine their inclusion based on the criteria. Two authors (LJY and HDL) independently carried out data extraction using a pre-tested data extraction form. A third author (JPL) resolved disagreements between the two authors in consultation with them. For included trials, we abstracted the

following data as recommended in the Cochrane Handbook for Systematic Reviews of Interventions: 1) General information: published or unpublished, author, country, publication language, publication year, journal citation; 2) Participants: inclusion and exclusion criteria, the total number enrolled and number in each comparison group, baseline characteristics, setting; 3) Interventions: details of interventions in all trial arms including type and dose of therapy, according to the CONSORT 2010 extension for reporting Chinese herbal medicine formulas (CHM) checklist (Cheng et al., 2017); 4) Risk of bias in trials (see Assessment of risk of bias in included studies); 5) Follow-up: length of followup, the reason for and the number of dropouts and withdrawals, method of analysis; 6) Outcome measures, as the mean and standard deviation (SD) for continuous outcomes, and the number of events for dichotomous outcomes; 7) Safety and adverse events.

## Assessment of Risk of Bias in Included Studies

The risk of bias for each trial was assessed by using version 2 of the Cochrane tool for assessing the risk of bias in randomized trials (RoB 2) (Sterne et al., 2019). It included assessment of the randomization process, deviations from intended interventions, missing outcome data, measurement of the outcome, and selection of the reported result. Any disagreements were resolved by discussion.

#### Measures of Treatment Effect

Statistical analyses were performed by using RevMan 5.4 (The Cochrane Collaboration, 2020). Dichotomous outcomes were expressed as risk ratio (RR) with 95% confidence interval (CI); Continuous data were presented as mean difference (MD) with 95% CI, or as standardized mean differences (SMDs) if outcomes were conceptually the same but measured in different ways in the different trials.

#### **Unit of Analysis Issues**

The individual participant was the unit of analysis. For multiple treatment groups, we separated the arms into different comparisons that met our inclusion criteria. For example, one trial (Song, 2020) was multi-armed comparing *Bupleuri radix* injection with different administration routes (acupoint injection and intramuscular injection) versus placebo (acupoint injection with saline solution), and usual care (intramuscular injection with ribavirin). They were separated into two comparison groups: acupoint injection with *Bupleuri radix* versus acupoint injection with saline solution; and intramuscular injection with *Bupleuri radix* versus intramuscular injection with ribavirin.

#### **Dealing With Missing Data**

We contacted authors where data was missing or incomplete. Where standard deviation was not reported with means, it was calculated from the information reported such as confidence intervals (CI), *p*-values, or F-values. The number of

participants whose data was available at baseline and the last follow-up and the rate of loss to follow-up were recorded.

### **Assessment of Heterogeneity**

We planned to assess between-study heterogeneity using the  $I^2$  statistic which describes the percentage of variation across studies that is due to heterogeneity rather than chance. A rule of thumb for interpretation of this statistic suggests that  $I^2 > 30\%$  represents moderate heterogeneity,  $I^2 > 50\%$  represents substantial heterogeneity, and  $I^2 > 75\%$  represents considerable heterogeneity (Higgins et al., 2020). As high levels of heterogeneity were expected due to complexity in the form of *Bupleurum* (e.g. the various forms of preparation), a random-effects model was utilized to pool the overall effects.

## **Assessment of Reporting Biases**

We conducted funnel plot tests for asymmetry to investigate potential reporting bias where this was feasible and there were sufficient studies under a single meta-analysis.

#### **Data Synthesis**

Where possible, the analyses were planned to be based on intention to treat (ITT) data on each outcome provided for every randomized participant from the individual trials. Where possible, for continuous outcomes, the end of treatment scores rather than change from baseline scores was extracted. Due to the expected variability in the populations and interventions of included trials, a generic inverse variance random-effects model was used to pool the data to incorporate heterogeneity.

## **Subgroup Analysis and Investigation of Heterogeneity**

We planned to conduct the following subgroup analyses for the primary outcome if there were sufficient trials:

- Adults (over 18) versus children
- Bupleuri radix in different preparations, e.g. granule versus capsule
- ARTI types regarding pathogen (bacterial or viral infection)

### Sensitivity Analysis

We planned to perform sensitivity analyses for the primary outcome to determine whether the conclusions were different if eligibility was restricted to trials with a low risk of overall bias.

Where substantial heterogeneity exists, sensitivity analysis was planned to be conducted to further investigate potential sources of heterogeneity.

#### **RESULTS**

#### **Results of the Search**

In total 2,546 papers were identified, of which a total of 7 RCTs (Xu and Mao, 2001; Lv, 2010; Li et al., 2011; Cao, 2012; Gui et al., 2012; Huang, 2014; Song, 2020) comprising 910 patients, met the inclusion criteria (**Figure 1** and **Supplementary Material** 

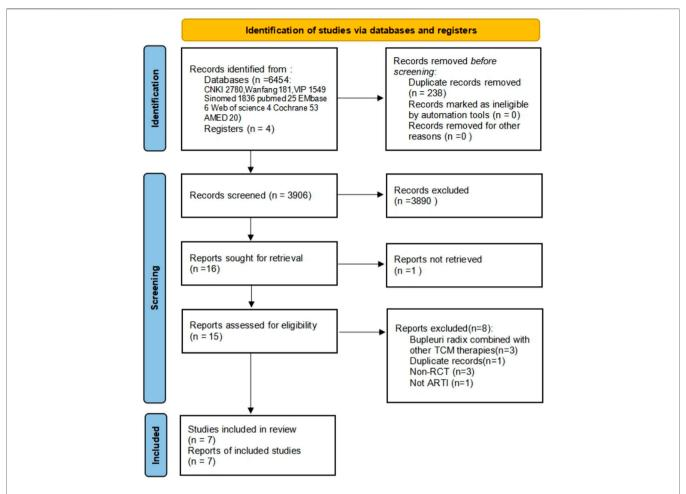


FIGURE 1 | Flow and identification of trials included. CNKI: China national knowledge infrastructure; VIP: Chinese Scientific Journal Database; AMED: The Allied and Complementary Medicine Database; CBM: Chinese Bio Medical Literature Database; ARTI: Acute uncomplicated respiratory tract infections; RCT: randomized controlled trial.

Characteristics of excluded studies). The included trials were published between 2001 and 2020, and all were from China.

## **Description of Included Trials**

All included trials studied patients with clinically diagnosed acute upper respiratory tract infection (AURTI—see **Table 1**). One was on the common cold in patients aged 16–37 years old (Huang, 2014), and the other six trials included children with fever without specifying the type of AURTI. One(Lv, 2010) study diagnosed AURTI according to the Chinese medicine clinical research guidelines (CMCRG) (China, M.o.H.o.t.p.s.R.o, 1997) and the diagnosis in Practical Pediatrics (Wu and Hu, 1995). Another study (Cao, 2012) diagnosed AURTI where the patient had "WBC<10.0×10<sup>9</sup>/L, neutrophils<0.70, fever, nasal congestion (or nasal discharge, cough, or dry mouth) red tongue, and yellow coating on the tongue, no complications, and onset within 24 h". Others didn't specify the diagnostic criteria. Only four studies (Cao, 2012; Gui et al., 2012; Huang, 2014; Song, 2020) specified a threshold of less than 24 h-5.5 days from the onset of symptoms

for acute disease. Two trials (Cao, 2012; Gui et al., 2012) recruited patients from outpatient clinics, one from both outpatient clinics and inpatient wards (Lv, 2010), the remaining four did not specify the setting. Only two trials reported the source of funding (Lv, 2010; Huang, 2014), and both of them received funding from the government. None of the included trials stated whether or not a conflict of interest existed.

Comparisons were usual care or placebo. All trials involving usual care included some form of active intervention such as antibacterial drugs, antivirals, vitamins, or antipyretics.

Treatment duration in the included clinical trials ranged from 3 to 7 days.

One trial (Lv, 2010) was multi-armed comparing *Bupleuri radix* injection with acupoint injection and intramuscular injection versus placebo (acupoint injection with saline solution), and usual care. All others were two-arm parallel trials, of which one (Cao, 2012) used *Bupleuri radix* injection solution taken orally, one (Gui et al., 2012) used inhaled nebulized *Bupleuri radix* solution, one (Xu and Mao, 2001) used *Bupleuri radix* injection for intramuscular injection, two (Li et al., 2011;

TABLE 1 | Characteristics of included trials.

| Study<br>ID             | Diagnosis<br>(syndrome<br>differentiation)                         | Setting                         | Funding<br>sources  | Course<br>of<br>symptoms:<br>mean ± SD | Sample<br>size<br>(TG/CG) | Age:<br>Mean ±<br>SD (y)          | Gender<br>(Male/<br>Total) | Name<br>of the<br>TG product<br>and cointervention<br>if available   | Details<br>of control<br>group  | Duration<br>of treatment  | Outcome<br>measures  |
|-------------------------|--|---------------------------------|---|--|---------------------------|-----------------------------------|----------------------------|--|---|---|--|
| Cao<br>(2012)           | AURTI <sup>a</sup>   | China,<br>Clinic                | NR  | Within 24 h                            | 109<br>(70/39)            | NR,<br>Children<br>as<br>reported | TG:34/<br>70 CG:<br>19/39  | Bupleuri radix solution for injections (PO,1~2 ml for children<3 years,2-3 ml for children≥3 years, tid)+ Usual care   | Usual care: vitamin C (PO,0.1 g for children<3 years, 0.2 g for children ≥3 years, tid), constant indoor temperature, maintains a level of humidity, physically cooling down when high fever occurs   | 72 h  | systematic<br>symptom<br>resolution rate<br>within 3 days from<br>treatment onset <sup>b</sup>                         |
| Gui<br>et al.<br>(2012) | Infant, AURTI,<br>fever  | China,<br>Clinic                | NR  | Within 24 h                            | 108<br>(52/56)            | 42 days-<br>12 m                  | TG:28/<br>52 CG:<br>30/56  | Bupleuri radix solution for injections (aerosol inhalation for 15 min,2 ml, 1/d)+ Usual care   | Usual care: Nebulised ribavirin (aerosol inhalation for 15 min, 10–15 mg/(kg.d), 1/d), penicillin (for children with increased leukocytes and neutrophils), metamizole sodium (if necessary)  | 5 d   | 3 days symptom<br>resolution rate<br>cough, nasal<br>discharge),1d-<br>2 days-3 days<br>temperature,<br>adverse effect |
| Huang<br>(2014)         | viral cold   | China                           | Hainan<br>Provincial<br>Administration<br>of Traditional<br>Chinese<br>Medicine       | 2-5.5 (2.46<br>±0.37)d                 | 80<br>(54/26)             | 16-37<br>(22.0<br>±2.2)           | NR                         | Bupleuri radix (raw herb)<br>(15g, Decoction, 2/d, PO)   | Ribavirin (30 mg,1/d)   | 7 d   | Cure rate <sup>c</sup>   |
| Lv<br>(2010)            | AURTI, fever   | China,<br>Clinic<br>and<br>ward | Taishan<br>(Shandong<br>province)<br>Science and<br>Technology<br>Development<br>Plan | NR                                     | 253<br>(100/50/<br>52/51) | NR,<br>Children<br>as<br>reported | NR                         | T1:Bupleuri radix injection (acupoint injection, 0.4 ml for children 1-2 years, 0.6 ml for children 3-6 years, 1 ml for children 6 years, 2/d) +Usual care T2:Bupleuri radix injection, intramuscular injection, regimens same as TG)+Usual care | C1:placebo (normal saline, acupoint injection, regimens same as TG)+Usual care, C2: Usual care: (ribavirin, intramuscular injection, 10 mg/kg/d)+Usual care; Usual care: vitamin C, vitamin B6 (IV), metamizole sodium (intramuscular injection, 10 mg/kg, if temperature >39 °C) | 48 h (indicated by<br>the<br>outcome24–48 h<br>symptom<br>resolution) | Time to resolution<br>(fever); 24–48 h<br>symptom<br>resolution rate<br>(fever)  |
| Song<br>(2020)          | Febrile children,<br>caused by AURTI                               | China                           | NR  | 2h-3 d                                 | 100<br>(50/50)            | 5-14 y                            | TG:29/<br>50 CG:<br>27/50  | Bupleuri radix (pill,<br>25mg/kg, PO)  | Acetaminophen (PO,5–10 mg/kg, if temperature >38.5 C)   | 3 d   | 30min-<br>60min-120min<br>temperature,<br>3 days global<br>symptom<br>resolution rate<br>(GPCR)                        |
| Xu and<br>Mao<br>(2001) | AURTIs,<br>hyperpyrexia<br>(rectal<br>temperature:<br>39.5–40.8°C) | China                           | NR  | NR                                     | 140<br>(78/62)            | NR,<br>children<br>as<br>reported | TG:42/<br>78 CG:<br>38/62  | Bupleuri radix injection, IM,<br>1 ml for children <3 years,<br>2 ml for children >3 years)+<br>Usual care   | Usual care:acetaminophen<br>(Suspension,10–15 mg/kg,<br>PO)   | 1 d   | 1h-2h-4h-8 h<br>temperature  |
|                         | 59.5−40.6 G)   | China                           | NR  | NR                                     |                           | 1-8 y                             |                            |  |   | (Continued (  | on following page)   |

| TABLE 1          | TABLE 1   (Continued) Characteristics of included trials.          | acteristics of i | included trials. |                     |                           |                          |                            |  |  |   |   |
|------------------|--|------------------|------------------|---------------------|---------------------------|--------------------------|----------------------------|--|--|---|---|
| Study<br>ID      | Diagnosis<br>(syndrome<br>differentiation)                         | Setting          | Funding          | Course of symptoms: | Sample<br>size<br>(TG/CG) | Age:<br>Mean ±<br>SD (y) | Gender<br>(Male/<br>Total) | Name<br>of the<br>TG product<br>and cointervention<br>if available               | Details<br>of control<br>group   | Duration of treatment   | Outcome<br>measures   |
| Li et al. (2011) | Febrile children,<br>caused by AURTI<br>(temperature:<br>38.5–40.0 |                  |                  |                     | 120 (60/60)               |                          | TG:32/<br>60 CG:<br>34/60  | Bupleuri radix (pills,<br>25mg/kg, PO, if<br>temperature >38.5°C)+<br>Usual care | Acetaminophen (po,5-10 mg/kg, if temperature >38.5°C) + Usual care Usual care: antibacterial drugs (in compliance with the "Guiding Principles for the Clinical Application of Antibacterial Drugs"), antiviral drugs etc. | 96 h (indicated by<br>the outcome<br>48–96 h symptom<br>resolution) | 30mim-1h-2 h<br>temperature,<br>4 days global<br>symptom<br>resolution rate |

Diagnosed AURTI, with the criteria: WBC<10.0 x 109/1, neutrophilis-0.70, fever, nasal congestion and discharge, cough, dry mouth, red tongue, yellow coating on the tongue, no complications, onset within 24 i "no symptoms or sign of ARTI, normal laboratory checks' 'Definition of global symptom resolution is "no symptom and normal temperature".

day, h: hour.

ö

m: month.

SD: standard deviation, y: year,

group,

treatment group, CG: control

Song, 2020) used oral pills, one (Huang, 2014) used a decoction of *Bupleuri radix* pieces. Included trials seldom reported manufacturing or quality control details (see **Table 2**).

The reported outcome measures included change in global symptoms (Li et al., 2011; Cao, 2012; Huang, 2014; Song, 2020) and relief of symptoms including nasal discharge (Gui et al., 2012), cough (Gui et al., 2012), and fever (Xu and Mao, 2001; Lv, 2010; Gui et al., 2012; Song, 2020). These were defined as time to complete resolution of the symptom, the severity of symptoms, or the number of patients resolved at a pre-defined time. One trial (Lv, 2010) reported the definition of global symptom resolution based on the "Guiding principles of clinical research on the treatment of children with exogenous fever by new Chinese medicine" (Medicine, 1994). Three trials that assessed global symptoms improvement, used selfdefined criteria. Only two (Li et al., 2011; Gui et al., 2012) trials reported any information about adverse events. No trials reported antibiotic usage, length of hospitalization, and days off work or school. All the outcomes were measured during treatment or at the completion of treatment.

### **Risk of Bias in Included Studies**

All the studies which reported the change in fever had "some concerns" in their risk of overall bias. All were described as "randomized," one (Li et al., 2011) used the lottery method, randomly divided the participants into two groups according to odd and even numbers. Others did not report the method of random sequence generation or provided information on allocation concealment. Only one trial compared Bupleuri radix with placebo (Lv, 2010), there is a possibility that participants were aware of their assigned intervention during the trial, and there was no information about whether or not researchers were blinded. Researchers and participants in six trials (Xu and Mao, 2001; Lv, 2010; Li et al., 2011; Cao, 2012; Huang, 2014; Song, 2020) were likely aware of participants' assigned intervention during the trial, as they assessed two interventions that were different in dosage, or form of preparation, or two types of interventions, or compared Bupleuri radix plus usual care versus usual care, without any blinding information given. No included trials reported any losses to follow-up; thus all were judged as low risk of bias in deviations from the intended intervention and missing outcome data. No trial provided sufficient information to determine whether blinding of outcome assessment was achieved. It was, therefore, assumed that assessors may be aware of the intervention received by study participants. Thus, there are "some concerns" regarding the measurement of the outcome. No trial had a protocol available, accordingly, there were "some concerns" of the risk of bias in the selection of the reported result (see Figure 2).

All the studies which reported changes in global symptoms or nasal discharge and cough, had a high risk of overall bias, as all outcome measures were at risk of bias due to lack of blinding in the assessors (see **Figure 3**).

#### **Effects of Interventions**

The included trials featured four comparison groups: *Bupleuri radix* plus Vitamins versus placebo plus Vitamins (Lv, 2010),

**TABLE 2** | Details of *Bupleuri radix* preparations in the included studies.


|  |              |   | Fo   | r patent proprietary  | CHM formul  | as   |   |  |  |
|--|--------------|---|--|---|---|--|---|--|--|
| Study ID                               | Preparations | materials, such   | publicly available<br>h as pharmacopeia,<br>about the<br>dosage, efficacy,   | Details of the formula<br>the proprietary produc<br>brand name), 2) name<br>manufacturer, 3) lot n<br>production date and<br>5) name and percental<br>materials   | ot name (i.e.,<br>e of<br>umber, 4)<br>expiry date, | Statement of whet<br>patent proprietary<br>used in the trial is<br>condition that is ide<br>publicly available<br>reference(Y/N) | formula<br>for a                                      | Chemical<br>analysis<br>reported?<br>(Y/N) | Quality<br>control<br>reported?<br>(Y/N) |
| Cao (2012)                             | Injection    | herb), cut into<br>water. After st<br>initial distillate<br>then re-distilla  | f Bupleuri radix (raw<br>sections, soak in<br>earn distillation, the<br>was collected, and<br>tion was conducted<br>at 1,000 ml of the   | Prepared by Wanrong<br>Pharmaceutical Co., L<br>China) Added materia<br>polysorbide 80, 9 g s<br>chloride, water Other<br>information: NA   | TD. (Shanxi,<br>lls: 3 g                            | Y  |   | N  | N  |
| Gui et al.<br>(2012)                   | Injection    | heavy distillate<br>polysorbide 80  | *  | Added materials: 3 g<br>80, 9 g sodium chlori<br>Other information: NA  | de, water   | Υ  |   | N  | N  |
| _v (2010)                              | Injection    | chloride, disso<br>for injection w  | olve, filter, add water<br>tith 1,000 ml, adjust<br>fine filtration, poach,  | Prepared by Shanxi J<br>Shuanghe Pharmacet<br>LTD. (Shanxi, China) ,<br>materials: 3 g polysor<br>sodium chloride, wate<br>information: NA  | inxin<br>utical Co.,<br>Added<br>bide 80, 9 g       | Y  |   | N  | N  |
| Ku and<br>Mao (2001)                   | Injection    |   |  | Name and percentage<br>materials: 3 g polysor<br>sodium chloride, water<br>information: NA  | bide 80, 9 g  | Y  |   | N  | N  |
| Song<br>(2020),<br>Li et al.<br>(2011) | Pills        | herb) 3571 g, decoct twice, and concentra relative density C80°C), add e alcohol conten appropriate ar polyethylene g | a) Bupleuri radix (raw add water and filter the decoction, ate the filtrate to a / of 1.15–1.20 othanol to make the it reach 70%, add an mount of llycol, heat to melt es 1000 g film-                                 | Brand name: Bupleurum pill<br>Prepared by Tianjin Tasly<br>Pharmaceutical Co., LTD. (Tianjin,<br>China) lot number:100206 SFDA<br>approval number: Z19990,024<br>Name and percentage of added<br>materials: water, ethanol,<br>polyethylene glycol Other<br>information: NA |   |  |   | N  | N  |
|  |              |   |  | For fixed CHM 1   | ormulas   |  |   |  |  |
| Study Pr<br>D                          |              | Name, source,<br>processing<br>method, and<br>dosage of each<br>medical<br>substance                                  | The authentication method of each ingredient and how, when, where, and be whom it was conducted; statemed of whether any voucher specimen was retained, and if so, where they were kept and whether the are accessible | formula<br>nt   | The production method of the formula                | Safety<br>assessment<br>of the formula   | References<br>as to the<br>efficacy of the<br>formula | analysis                                   | Quality<br>control<br>reported<br>(Y/N)  |
| Huang De<br>(2014)                     |              | Name: <i>Bupleuri</i><br>radix Other<br>information: NA   | Bupleuri radix (Chaih<br>Other information: N  | ,   | Decoct with water                                   | n NA   | NA  | N  | N  |

NA: Not available Y:Yes N:No SFDA: state food and drug administration.

Bupleuri radix plus usual care versus usual care (Xu and Mao, 2001; Cao, 2012; Gui et al., 2012), Bupleuri radix versus usual care (Huang, 2014; Song, 2020), Bupleuri radix plus usual care

versus symptomatic treatment plus usual care (Lv, 2010; Li et al., 2011). Not all subgroup analyses were conducted due to insufficient data.

<sup>&</sup>lt;sup>a</sup>The Bupleuri radix injection used in the four studies may not be prepared by the same manufacturer. The process methods were extracted from Volume 17 Drug Standards for Traditional Chinese Medicine Patent Preparation issued by the Ministry of Health in 1998(NO. WS3-B-3297-98), which had been valid until 2011 (China, P.C.o.t.M.o.H.o.t.P.s.R.o., 1998).



# Bupleuri radix Plus Usual Care Versus Placebo Plus Usual Care (1 Trial)

One trial (Lv, 2010), including 150 children with AURTI and fever, reported a statistically significant effect in favor of *Bupleuri radix* acupoint injection plus vitamins compared to placebo plus vitamins. The intervention shortened fever clearance time (FCT), defined as the time between the onset of treatment and sustained resolution of fever, i.e. the return of temperature to normal (<37.5°C) without recurrence during the same illness (MD: -33.32 h, 95%CI: -35.71, -30.93). It also improved the chance of fever resolution within 48 h (RR:14.00, 95%CI: 1.96, 99.94).

# Bupleuri radix Plus Usual Care Versus Usual Care (3 Trials)

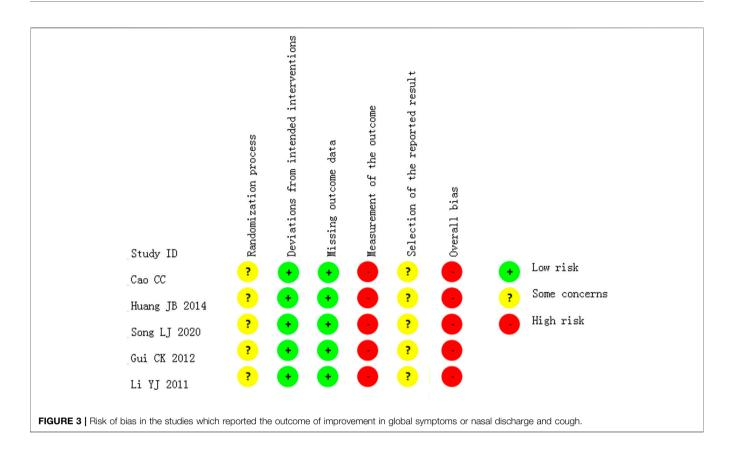
One trial (Cao, 2012) including 109 children with AURTI showed no difference between oral administration of Bupleuri radix solution for injections plus vitamins, versus vitamins alone, in global symptom resolution rate within 3 days from treatment onset (RR:1.42, 95%CI: 0.73, 2.76). Another trial (Gui et al., 2012) including 108 infants with AURTI used nebulized inhalation of Bupleuri radix solution for injections plus nebulized ribavirin compared with nebulized ribavirin alone. It showed an equivalent effect in relieving the symptom of nasal discharge and cough. However, it showed significant treatment effects for temperature reduction. A third trial (Xu and Mao, 2001), including 140 children with ARTI and fever, assessed the change of temperature with time from treatment onset, and demonstrated intramuscular injection of Bupleuri radix injection plus oral acetaminophen when compared with oral acetaminophen alone had larger effects on temperature reduction. See Table 3.

## Bupleuri radix Versus Usual Care (2 Trials)

One trial (Huang, 2014) including 80 adults with the common cold, showed the effect of *Bupleuri radix* decoction on cure rate (no symptom or sign of AURTI, normal laboratory checks) after 7 days of continuous treatment was no different to ribavirin. Another trial (Song, 2020) including 100 AURTI children with fever, showed that *Bupleuri radix* pills when compared with acetaminophen had an inferior effect on temperature reduction at 30 min from treatment onset, but there wasn't a statistically significant effect at 60 min or 120 min from treatment onset. After 3 days of treatment, the pills demonstrated a higher global symptom resolution rate. See **Table 4**.

## **Bupleuri radix** Plus Usual Care Versus Symptomatic Treatment Plus Usual Care (2 Trials)

One trial (Lv, 2010) including 103 children with AURTI and fever reported no significant difference in Fever Clearance Time FCT (MD: 0.99h, 95%CI: -6.31, 4.33) and the chance of fever resolution within 48 h (RR: 0.78, 95%CI: 0.22, 2.76), when comparing *Bupleuri radix* injection (intramuscular injection) plus vitamins with ribavirin plus vitamins. The other trial (Li et al., 2011) including 120 children with AURTI and fever compared *Bupleuri radix* pills plus usual care (antibacterial and antiviral drugs) with acetaminophen plus usual care, also had a similar result on improving the symptom of fever, regarding the temperature at 30 min from treatment onset (MD: -0.03°C, 95%CI: -0.14, 0.08), the temperature at 1st hour (MD: 0.05°C, 95%CI: -0.12, 0.22), the temperature at 2nd h (MD: -0.04°C, 95%CI: -0.16, 0.08). Moreover, *Bupleuri radix* pills plus usual care also failed to show a statistically significant effect on global symptom



resolution rate within 4 days from treatment onset (RR: 1.25, 95%CI: 0.89, 1.76).

#### **Adverse Events**

Only two trials reported the occurrence of AEs; one of which (Gui et al., 2012) reported that there were no AEs in either the intervention or control groups. The other one (Li et al., 2011) reported 2 cases had skin rash, 2 cases sweated profusely in the control group. The other trials did not report whether or not there were any AEs.

## Certainty Assessment of Evidence Using GRADE

All outcomes were evaluated as low-certainty or very low-certainty using the GRADE system approach. The details of the certainty of the available evidence can be found in **Supplementary Tables**. The certainty of the evidence was downgraded mainly due to the following reasons: 1) Risk of bias (high risk of detection bias and/or attrition bias); and 2) imprecision (small sample size or only one trial was included).

#### DISCUSSION

### **Summary of Main Results**

Seven randomized trials involving 910 patients with AURTI were included in this review, with no language restrictions. The

review identified three Bupleuri radix preparations (Bupleuri radix solution for injections, pills, decoction) with four administration routes: oral, acupoint injection, intramuscular injection, and nebulized inhalation. There were no trials that evaluated the effectiveness and safety of Bupleuri radix injection, with the administration routes of oral, acupoint injection, intramuscular injection, and nebulized inhalation, according to the Ministry of Health 2011 standards. Bupleuri radix acupoint injection demonstrated a statistically significant effect in reducing fever when compared with placebo, measured by both fever clearance time (MD: -33.32 h, 95%CI: -35.71, -30.93), and the chance of fever resolution within a predefined time after treatment (RR:14, 95%CI:1.96, 99.94). Nebulised inhalation of Bupleuri radix solution for injections was more effective when combined with usual care in improving fever, compared with usual care alone. However, Bupleuri radix injection (intramuscular injection) plus vitamins failed to demonstrate an effect in reducing fever, when compared with ribavirin plus vitamins. Bupleuri radix pills showed similar antipyretic effects with acetaminophen (mean temperature at 30 min from treatment onset:  $38.61 \pm 0.26$ ; at 1st hour:  $37.51 \pm 0.24$ ; at 2nd hour:  $36.74 \pm 0.24$ ) (Song, 2020). Included trials also suggested that oral administration of Bupleuri radix solution for injections, pills, and Bupleuri radix decoction have a similar effect on improving global AURTI symptoms and two key symptoms (nasal discharge and cough), when compared with usual care. Some usual care involved in the included trials were not usual care in

TABLE 3 | Bupleuri radix plus usual care versus usual care (3 trials).

| Study ID   | Participants       | Intervention                                | Control       | Outcomes                           | Measures | Effect estimate |
|------------|--------------------|---|---------------|------------------------------------|----------|-----------------|
| Cao (2012) | 109 AURTI children | Bupleuri radix solution for injections (po) | Vitamin C     | Global symptom resolution rate     | RR       | 1.42            |
|            |                    | plus vitamin C                              |               | within 3 days from treatment onset | (95% CI) | [0.73, 2.76]    |
| Gui et al. | 108 AURTI infants  | Bupleuri radix solution for injections      | Nebulised     | Resolution rate of nasal discharge | RR       | 1.13            |
| (2012)     |                    | (nebulized inhalation) plus nebulized       | ribavirin     | within 3 days from treatment onset | (95% CI) | [0.70, 1.83]    |
|            |                    | ribavirin                                   |               | Resolution rate of cough within    | RR       | 1.62            |
|            |                    |   |               | 3 days from treatment onset        | (95% CI) | [0.80, 3.27]    |
|            |                    |   |               | The temperature at day 1 from      | MD       | −1.00°C         |
|            |                    |   |               | treatment onset                    | (95% CI) | [-1.19, -0.81]  |
|            |                    |   |               | The temperature at day 2 from      | MD       | −0.60°C         |
|            |                    |   |               | treatment onset                    | (95% CI) | [-0.77, -0.43]  |
|            |                    |   |               | The temperature at day 3 from      | MD       | −0.10°C         |
|            |                    |   |               | treatment onset                    | (95% CI) | [-0.23, 0.03]   |
| Xu and Mao | 140 children with  | Bupleuri radix injection (IM) plus oral     | Oral          | The temperature at 1st hour from   | MD       | −0.27°C         |
| (2001)     | AURTI and fever    | acetaminophen                               | acetaminophen | treatment onset                    | (95% CI) | [-0.47, -0.07]  |
|            |                    |   |               | The temperature at 2 nd h from     | MD       | −0.41°C         |
|            |                    |   |               | treatment onset                    | (95% CI) | [-0.61, -0.21]  |
|            |                    |   |               | The temperature at the 4th hour    | MD       | −0.10°C         |
|            |                    |   |               | from treatment onset               | (95% CI) | [-0.28, 0.08]   |
|            |                    |   |               | The temperature at the 8th hour    | MD       | −0.74°C         |
|            |                    |   |               | from treatment onset               | (95% CI) | [-0.96, -0.52]  |

AURTI: acute upper respiratory tract infection; PO: oral; IM: intramuscular injection; RR: risk ratio; MD: mean difference; CI: confidence interval.

the UK and many other countries, such as nebulized ribavirin is not usual care for the common cold. However, in China, they were usual care as some form of active intervention at the time of trials conducted. To facilitate the sorting of the results, they were all named "usual care". Only two trials reported on the occurrence of adverse events; they did not record any adverse events in the intervention groups.

## **Quality of the Evidence**

There were no high-quality trials of *Bupleuri radix* for ARTI, and the quality of reporting was poor for all trials. None of the included trials were blinded; reporting indicated that the outcomes could have been influenced by a lack of blinding, and consequently were rated at a high risk of bias. There were no diagnostic or inclusion/exclusion criteria provided in most of the studies. This may have impacted the homogeneity of

participants included in the trials, and the severity of symptoms. This makes the trials difficult to replicate.

As a natural product, the source of herb and the production method (plant extraction and whether the product is standardized) determine the proportion of constituents and resulting dose, thus influencing the effectiveness and safety of *Bupleuri radix*. This review identified three *Bupleuri radix* preparations, but most of them did not provide manufacturing details to ensure the quality and consistency of the products. The quality of evidence using GRADE was low for fever-related outcomes and very low for other symptom-related outcomes.

#### **Strengths and Limitations**

This is the first systematic review evaluating the effects of Bupleuri radix on ARTI. The Cochrane methodology was

| TABLE 4 | Bupleuri | radix | versus | usual | care | (2 | trial). |
|---------|----------|-------|--------|-------|------|----|---------|
|---------|----------|-------|--------|-------|------|----|---------|

| Study ID       | Participants                      | Intervention                     | Control       | Outcomes  | Measures       | Effect estimate         |
|----------------|-----------------------------------|----------------------------------|---------------|---|----------------|-------------------------|
| Huang (2014)   | 80 adults with the common cold    | Bupleuri radix<br>decoction (po) | Ribavirin     | Cure rate after 7 days continuous treatment                       | RR (95% CI)    | 0.78 [0.42, 1.43]       |
| Song<br>(2020) | 100 children with AURTI and fever | Bupleuri radix pill (po)         | Acetaminophen | Global symptom resolution rate within 3 days from treatment onset | RR (95% CI)    | 2.23 [1.32, 3.77]       |
|                |                                   |                                  |               | Temperature at 30 min from treatment onset                        | MD<br>(95% CI) | 0.13°C<br>[0.03, 0.23]  |
|                |                                   |                                  |               | Temperature at 1st hour from treatment onset                      | MD<br>(95% CI) | 0.04°C<br>[-0.05, 0.13] |
|                |                                   |                                  |               | The temperature at 2 nd h from treatment onset                    | MD<br>(95% CI) | 0.07°C<br>[-0.03, 0.17] |

AURTI: acute upper respiratory tract infection; PO: oral; RR: risk ratio; MD: Mean Difference; CI: Confidence interval.

followed and a protocol of this systematic review was registered and published online. We searched for RCTs using a broad search of different databases without language restrictions. Although we performed a broad search for ARTI in both children and adults, only trials involving AURTI qualified for inclusion. There were no trials on acute lower respiratory tract infections such as acute bronchitis. As all authors running the searches are Chinese, there may be a bias in that studies published in Chinese or Chinese journals, may have been more likely to be identified than articles in other non-English languages, even though language restrictions were not applied.

### **Comparison With Other Studies or Reviews**

Contemporary experimental research suggests that Bupleuri radix acts on various targets and pathways to produce significant antiviral effects on ARTI, but it is usually used with other herbals such as Scutellariae Radix, which are reported to be effective in improving the AURTI symptoms, such as fever and cough (Li and Deng, 2018; Wei et al., 2021). However, this review only included Bupleuri radix as a single herb and it failed to detect a statistically significant effect on global symptom resolution rate and some respiratory symptoms including cough and nasal discharge. Moreover, Bupleuri radix has been reported to exhibit mild to a severe adverse drug reaction or adverse events (ADR/AE) such as anaphylactic shock, acute hepatitis, and acute hepatic necrosis (Kong et al., 2010). However, the studies included in this review reported no side effects. Due to the relatively small number of studies combined with the short duration of treatment included in this review, we cannot draw any conclusions about the safety of Bupleuri radix.

## **Implications for Future Studies**

Future well-designed trials evaluating effectiveness and safety of *Bupleuri radix* for AURTI and reported according to the CONSORT checklist (Schulz et al., 2010) are vital. The potential for antibiotic sparing should also be studied in future trials. Concerning the assessment of safety, other data sources may be necessary to complement our findings.

#### **Implications for Practice**

This review shows that *Bupleuri radix* may have a superior antipyretic effect on febrile adults or children who suffer from AURTI compared with placebo and usual care. However, fever management in AURTI with antipyretic drugs remains a common practice. There is currently insufficient evidence to recommend a change in practice.

#### REFERENCES

Acute (1998). Acute Respiratory Infections: the Forgotten Pandemic. *Bull. World Health Organ.* 76 (1), 101-7–105-107.

Administration, S.F.a.D. (2012). "National Drug Standards Issued by the State Food and Drug Administration [Revision] (ZGB2011-46), Drug Standards of China".

Cabral, C., Lucas, P. J., Ingram, J., Hay, A. D., and Horwood, J. (2015). "It's Safer to ..." Parent Consulting and Clinician Antibiotic Prescribing Decisions for Children with Respiratory Tract Infections: An Analysis across Four

## **CONCLUSION**

Low-certainty or very low-certainty evidence demonstrated that *Bupleuri radix* pill and solution for injections may have an antipyretic effect on febrile patients who suffer from AURTI, but it failed to show effects on other AURTI symptoms. However, the quality of included trials was generally low as many were poorly designed and inadequately blinded. Insufficient adverse event data was available to comment on its safety. Therefore, we could not draw more firm conclusions.

#### **DATA AVAILABILITY STATEMENT**

The original contributions presented in the study are included in the article/**Supplementary Material**, further inquiries can be directed to the corresponding authors.

#### **AUTHOR CONTRIBUTIONS**

JPL, XYH, and LJY conceived and designed the review. LJY, MF, and HDL were responsible for the searching, screening, and selection of studies. HDL and LJY participated in the data extraction. Z-JW and LJY were responsible for the risk of bias assessment. LJY performed the statistical analysis. LJY drafted the manuscript. MF completed the PRISMA checklist. JPL, MM, MW, JT, and XYH were involved in critically revising the manuscript. All authors have contributed to and approved the manuscript, including the authorship list.

#### **FUNDING**

This review is funded by the National Key Research and Development Project (Grant No. 2018YFE0102300) and Innovate UK (Grant No. 104287-610239).

#### SUPPLEMENTARY MATERIAL

The Supplementary Material for this article can be found online at: https://www.frontiersin.org/articles/10.3389/fphar.2021.787084/full#supplementary-material

Qualitative Studies. Soc. Sci. Med. 136-137, 156–164. doi:10.1016/j. socscimed.2015.05.027

Cao, C. Y. (2012). Analysis of 70 Cases of Upper Respiratory Tract Infection Treated with Chaihu Injection. Chin. Pharm. Clin. 12 (S1), 66. doi:10.3969/j. issn.1671-2560.2012.z1.036

Chen, J. K., Chen, T. T., and Crampton, L. (2004). "Wind-Heat Releasing Herb-Section 2 ChaiHu (Radix Bupleuri)," in *Chinese Medical Herbology and Pharmacology*. City of Industry, CA: Art of Medicine Press, Chap. 2, 83–85.

Cheng, C. W., Wu, T. X., Shang, H. C., Li, Y. P., Altman, D. G., Moher, D., et al. (2017).
CONSORT Extension for Chinese Herbal Medicine Formulas 2017:

Recommendations, Explanation, and Elaboration (Traditional Chinese Version). *Ann. Intern. Med.* 167 (2), W7–W121. doi:10.7326/M16-2977

- China, M.o.H.o.t.p.s.R.o. (1997). "Guiding Principles of Clinical Research on the Treatment of Exogenous Fever in Children with New Drugs of Traditional Chinese Medicine".
- China, P.C.o.t.M.o.H.o.t.P.s.R.o. (1998). "Pharmaceutical Standards of the Ministry of Health of the People's Republic of China".
- Fang, J. L., and Zhang, Y. P. (2003). Observation on the Curative Effect of Fast Cure of 50 Cases of Cold with Chaihu Acupoint Block Therapy. *Chin. J. Clin. Med.* (*Beijing*) 4 (20), 56.
- Gao, Y., Wang, Z. B., Zuo, Z. P., Yu-Chi, H. U., Cao, C. R., Guo, Y. D., et al. (2012).
  Antipyretic Effect of Chaihu Injection in Rat Model with Lps-Induced Fever.
  J. Beijing Univ. Traditional Chin. Med. 35 (10), 696–698.
- Gonzales, R., Malone, D. C., Maselli, J. H., and Sande, M. A. (2001). Excessive Antibiotic Use for Acute Respiratory Infections in the United States. Clin. Infect. Dis. 33 (6), 757–762. doi:10.1086/322627
- Gui, C. K., Kang, Y. H., and Gui, C. G. (2012). Analysis of the Efficacy of Bupleurum and Ribavirin Oxygen Atomization Inhalation in the Treatment of Upper Respiratory Tract Infection in Infants. Chin. foreign Med. Res. 10 (05), 38–39. doi:10.14033/j.cnki.cfmr.2012.05.107
- Huang, H. Q., Wang, X., H., Fu, H., Wang, Y., and Yang, S., H. (2017). Research Progress on Medicinal Plant Resources of Bupleurum L. Chin. Traditional Herbal Drugs 48 (14), 2989–2996. doi:10.7501/j.issn.0253-2670.2017.14.030
- Huang, J. B. (2014). 54 Cases of Viral Cold Were Treated with a Single Bupleurum Decoction. *Traditional Chin. Med.* 34 (09), 1790–1791. doi:10.16367/j.issn. 1003-5028.2014.09.062
- Higgins, Julian., James, Thomas., Chandler, Jacqueline., Miranda, Cumpston., Li, Tianjing., Page, Matthew., et al. (2020). Cochrane Handbook for Systematic Reviews of Interventions Version 6.1 [Online]. [Accessed December 8, 2021].
- ICH, T.I.C.f.H. (1994). CLINICAL SAFETY DATA MANAGEMENT: DEFINITIONS and STANDARDS for EXPEDITED REPORTING E2A [Online]. [Accessed December 8, 2021].
- Itoh, S., Marutani, K., Nishijima, T., Matsuo, S., and Itabashi, M. (1995). Liver Injuries Induced by Herbal Medicine, Syo-Saiko-To (Xiao-chai-hu-tang). *Dig. Dis. Sci.* 40 (8), 1845–1848. doi:10.1007/BF02212712
- King, D., Mitchell, B., Williams, C. P., and Spurling, G. K. (2015). Saline Nasal Irrigation for Acute Upper Respiratory Tract Infections. *Cochrane Database* Syst. Rev. 4, CD006821. doi:10.1002/14651858.CD006821.pub3
- Klein, S. D., Becker, S., and Wolf, U. (2012). Occurrence of Chai Hu (Bupleuri Radix) in Prescriptions of Chinese Herbal Medicine in Switzerland. Forsch Komplementmed 19 (5), 242–246. doi:10.1159/000343506
- Kong, X. Y., Hao, Y., Wu, T. X., and Xie, Y. M. (2010). Adverse Drug Reactions or Adverse Events of Chaihu Injection: a Systematic Review. Zhong Xi Yi Jie He Xue Bao 8 (12), 1124–1132. doi:10.3736/jcim20101204
- Li, W. H., and Deng, Z. H. (2018). Clinical Study of Chaihuang Granule Combined with Ribavirin Aerosol in the Treatment of Acute Upper Respiratory Tract Infection in Children. Mod. Med. Clinic 33 (11), 2884–2887. doi:10.7501/j.issn. 1674-5515.2018.11.027
- Li, Y., Xu, C., Zhang, Q., Liu, J. Y., and Tan, R. X. (2005). *In Vitro* anti-Helicobacter pylori Action of 30 Chinese Herbal Medicines Used to Treat Ulcer Diseases. *J. Ethnopharmacol* 98 (3), 329–333. doi:10.1016/j.jep.2005.01.020
- Li, Y. J., Xiao, Y., and Me, H. X. (2011). Comparison of Antipyretic Efficacy of Chaihu Pills and Paracetamol. Chin. Pharmacist 14 (12), 1796–1797. doi:10. 3969/j.issn.1008-049X.2011.12.038
- Limmathurotsakul, D., Dunachie, S., Fukuda, K., Feasey, N. A., Okeke, I. N., Holmes, A. H., et al. (2019). Improving the Estimation of the Global burden of Antimicrobial Resistant Infections. *Lancet Infect. Dis.* 19 (11), e392–e398. doi:10.1016/S1473-3099(19)30276-2
- Lv, G. Q. (2010). Clinical Nursing Care of Children with Exogenous Fever Treated by Quchi Acupoint Sealing with Bupleurum Injection. *Inner Mongolia traditional Chin. Med.* 29 (24), 151–152. doi:10.16040/j.cnki.cn15-1101.2010. 24 042
- Medicine, S.A.o.T.C (1994). Diagnostic and Curative Effect Standard of Disease and Syndrome of Traditional Chinese Medicine. Nanjing: Nanjing University Press.
- Naylor, N. R., Pouwels, K. B., Hope, R., Green, N., Henderson, K. L., Knight, G. M., et al. (2019). The Health and Cost burden of Antibiotic Resistant and Susceptible Escherichia coli Bacteraemia in the English Hospital Setting: A

- National Retrospective Cohort Study. *PLoS One* 14 (9), e0221944. doi:10.1371/journal.pone.0221944
- NICE, N.I.f.H.a.C.E. (2010). NHS [Online]. [Accessed December 8, 2021].
- Pouwels, K. B., Dolk, F. C. K., Smith, D. R. M., Robotham, J. V., and Smieszek, T. (2018). Actual versus 'ideal' Antibiotic Prescribing for Common Conditions in English Primary Care. J. Antimicrob. Chemother. 73 (Suppl. l\_2), 19–26. doi:10. 1093/jac/dkx502
- Schulz, K. F., Altman, D. G., Moher, D., and Group, C. (2010). CONSORT 2010
  Statement: Updated Guidelines for Reporting Parallel Group Randomized
  Trials. Obstet. Gynecol. 115 (11), 1063–1070. doi:10.1097/AOG.
  0b013e3181d9d421
- Soilemezi, D., Leydon, G. M., Yan, R., Simpson, C., Bell, M., Bostock, J., et al. (2020). Herbal Medicine for Acute Bronchitis: A Qualitative Interview Study of Patients' and Health Professionals' Views. Complement. Ther. Med. 55, 102613. doi:10.1016/j.ctim.2020.102613
- Song, I. J. (2020). Study on the Efficacy of Chaihu Dropping Pills in the Treatment of Infantile Fever. China Health Nutr. 30 (36), 270.
- Sterne, J. A. C., Savović, J., Page, M. J., Elbers, R. G., Blencowe, N. S., Boutron, I., et al. (2019). RoB 2: a Revised Tool for Assessing Risk of Bias in Randomised Trials. BMJ 366, 14898. doi:10.1136/bmj.14898
- The Cochrane Collaboration (2020). Review Manager (RevMan) [Computer program]. Version 5.4.
- Wei, J. R., Zhang, B., Zhang, G. Y., Shen, D. X., and Zhou, J. J. (2021). Clinical Study of Chaihuang Granule Combined with Oseltamivir in the Treatment of Acute Upper Respiratory Tract Infection in Children. Mod. Med. Clinic 36 (01), 72–75. doi:10. 7501/j.issn.1674-5515.2021.01.014
- Willcox, M., Donovan, E., Hu, X. Y., Elboray, S., Jerrard, N., Roberts, N., et al. (2020). Views Regarding Use of Complementary Therapies for Acute Respiratory Infections: Systematic Review of Qualitative Studies. Complement. Ther. Med. 50, 102382. doi:10.1016/j.ctim.2020.102382
- Wu, R. P., and Hu, Y. M. (1995). Practical Pediatrics. Beijing: people's Health Publishing House.
- Wyk, B. E. V., and Wink, M. (2004). Medicinal Plants of the World: An Illustrated Scientific Guide to Important Medicinal Plants and Their Uses. Portland, Oregon: Timber Press, 480.
- Xie, J. Y., Di, H. Y., Li, H., Cheng, X. Q., Zhang, Y. Y., and Chen, D. F. (2012). Bupleurum Chinense DC Polysaccharides Attenuates Lipopolysaccharide-Induced Acute Lung Injury in Mice. *Phytomedicine* 19 (2), 130–137. doi:10.1016/j.phymed.2011.08.057
- Xu, F. Z., and Mao, C. F. (2001). Observation on the Efficacy of Bupleurum and Tylenol in the Treatment of 78 Cases of Infantile Upper Fever. Handan Med. Coll. academical Bull. 14 (05), 403.
- Yang, F., Dong, X., Yin, X., Wang, W., You, L., and Ni, J. (2017). Radix Bupleuri: A Review of Traditional Uses, Botany, Phytochemistry, Pharmacology, and Toxicology. *Biomed. Res. Int.* 2017, 7597596. doi:10. 1155/2017/7597596
- Zhu, W. W., Yu, Y., and Peng, Z. P. (2017). The Therapeutic Effect of Chaihuang Granule on Children with Repeated Respiratory Infections and its Influence on Immune Function. Mod. J. Integrated Traditional Chin. West. Med. 26 (32), 3587–3589. doi:10.3969/j.issn.1008-8849.2017.32.018

**Conflict of Interest:** The authors declare that the research was conducted in the absence of any commercial or financial relationships that could be construed as a potential conflict of interest.

**Publisher's Note:** All claims expressed in this article are solely those of the authors and do not necessarily represent those of their affiliated organizations, or those of the publisher, the editors and the reviewers. Any product that may be evaluated in this article, or claim that may be made by its manufacturer, is not guaranteed or endorsed by the publisher.

Copyright © 2022 Yan, Wang, Fang, Lan, Moore, Willcox, Trill, Hu and Liu. This is an open-access article distributed under the terms of the Creative Commons Attribution License (CC BY). The use, distribution or reproduction in other forums is permitted, provided the original author(s) and the copyright owner(s) are credited and that the original publication in this journal is cited, in accordance with accepted academic practice. No use, distribution or reproduction is permitted which does not comply with these terms.