British Journal of General Practice

Cost-utility analysis of molnupiravir plus usual care versus usual care alone as early treatment for community-based adults with COVID-19 and increased risk of adverse outcomes in the UK PANORAMIC trial

Png, May Ee; Harris, Victoria; Grabey, Jenna; Hart, Nigel; Jani, Bhautesh; Butler, Daniel; Carson-Stevens, Andrew; Coates, Maria; Cureton, Lucy; Dobson, Melissa; Dorward, Jienchi; Evans, Philip; Francis, Nick; Gbinigie, Oghenekome; Hayward, Gail; Holmes, Jane; Hood, Kerenza; Khoo, Saye; Ahmed, Haroon; Lown, Mark; Mckenna, Micheal; Mort, Sam; Nguyen-Van-Tam, Jonathan; Rahman, Najib; Richards, Duncan; Thomas, Nicholas; van Hecke, Oliver; Hobbs, FD Richard; Little, Paul; Yu, Ly-mee; Butler, Christopher; Petrou, Stavros

DOI: https://doi.org/10.3399/BJGP.2023.0444

To access the most recent version of this article, please click the DOI URL in the line above.

Received 25 August 2023 Revised 03 November 2023 Accepted 20 November 2023

© 2024 The Author(s). This is an Open Access article distributed under the terms of the Creative Commons Attribution 4.0 License (http://creativecommons.org/licenses/by/4.0/). Published by British Journal of General Practice. For editorial process and policies, see: https://bjgp.org/authors/bjgp-editorial-process-and-policies

When citing this article please include the DOI provided above.

Author Accepted Manuscript

This is an 'author accepted manuscript': a manuscript that has been accepted for publication in British Journal of General Practice, but which has not yet undergone subediting, typesetting, or correction. Errors discovered and corrected during this process may materially alter the content of this manuscript, and the latest published version (the Version of Record) should be used in preference to any preceding versions

Cost-utility analysis of molnupiravir plus usual care versus usual care alone as early treatment for community-based adults with COVID-19 and increased risk of adverse outcomes in the UK PANORAMIC trial

May Ee Png, PhD¹ (ORCID: 0000-0001-5876-9363),

Senior Researcher in Health Economics

Victoria Harris, PhD¹ (ORCID: 0000-0002-3345-2826),

Senior Medical Statistician

Jenna Grabey, MSc¹ (ORCID: 0000-0001-7498-1276),

Clinical Data Manager

Nigel D Hart, MD² (ORCID: 0000-0002-8168-1746),

Associate Director

Bhautesh D Jani, PhD³ (ORCID: 0000-0001-7348-514X),

Clinical Senior Lecturer

Daniel Butler MBChB² (ORCID: 0000-0001-8539-4181),

GP Specialty Trainee

Andrew Carson-Stevens, PhD⁴ (ORCID: 0000-0002-7580-7699),

Professor

Maria Coates¹ Assistant Trial Manager

Lucy Cureton, BSc¹ (ORCID: 0000-0003-0082-8468),

Senior Trial Manager

Melissa Dobson, BSc(Hons)⁵ (ORCID: 0000-0002-4906-3956),

Head of Operations

Jienchi Dorward, MBChB^{1,6} (ORCID: 0000-0001-6072-1430),

Clinical Research Fellow

Philip Evans, FRCGP^{7,8} (ORCID: 0000-0002-5277-3545),

Associate Professor

Nick Francis, PhD⁹ (ORCID: 0000-0001-8939-7312),

Professor

Oghenekome A Gbinigie, DPhil¹ (ORCID: 0000-0002-2963-4491),

Post-doctoral clinical researcher

Gail Hayward, DPhil¹ (ORCID: 0000-0003-0852-627X),

Associate Professor

Jane Holmes, PhD¹ (ORCID: 0000-0001-7123-0004),

Senior Clinical Trials Methodologist

Kerenza Hood, PhD ¹⁰	(ORCID: 0000-0002-5268-8631),
---------------------------------	-------------------------------

Professor

Saye Khoo, FRCP¹¹ (ORCID: 0000-0002-2769-0967),

Professor

Haroon Ahmed, PhD⁴ (ORCID: 0000-0002-0634-8548),

Senior Clinical Lecturer

Mark Lown, PhD⁹ (ORCID: 0000-0001-8309-568X),

Clinical Lecturer

Micheal McKenna, BSc¹ Data Applications Developer

Sam Mort, PGCert¹ (ORCID: 0000-0001-6332-4641),

Trial Statistician

Jonathan S Nguyen-Van-Tam, FMedSci¹² (ORCID: 0000-0003-2579-4655),

Professor

Najib M Rahman, DPhil^{5,13,14} (ORCID: 0000-0003-1195-1680),

Professor

Duncan B Richards, FRCP¹⁵ (ORCID: 0000-0002-8093-7084),

Professor

Nicholas P B Thomas, FRCGP^{16,17,18} (ORCID: 0000-0003-0460-6870),

GP

Oliver van Hecke, DPhil¹ (ORCID: 0000-0002-6229-5057),

Academic Clinical Lecturer

Richard Hobbs, FMedSci^{1*} (ORCID: 0000-0001-7976-7172),

Professor

Paul Little, FMedSci^{9*} (ORCID: 0000-0003-3664-1873),

Professor

Ly-Mee Yu, DPhil^{1*} (ORCID: 0000-0003-0331-7364),

Associate Professor

Christopher C Butler, FMedSci^{1*} (ORCID: 0000-0002-0102-3453),

Professor

Stavros Petrou, PhD^{1*} (ORCID: 0000-0003-3121-6050),

Professor

On behalf of the PANORAMIC Trial Collaborators

1. Nuffield Department of Primary Care Health Sciences, University of Oxford, Oxford, UK

- 2. School of Medicine, Dentistry and Biomedical Sciences, Queen's University Belfast, Northern Ireland, UK
- 3. General Practice and Primary Care, School of Health and Wellbeing, MVLS, University of Glasgow, UK
- 4. Division of Population Medicine, School of Medicine, Cardiff University, UK
- 5. Oxford Respiratory Trials Unit, Nuffield Department of Medicine, University of Oxford, UK
- 6. Centre for the AIDS Programme of Research in South Africa (CAPRISA), University of KwaZulu–Natal, Durban, South Africa
- 7. Faculty of Health and Life Sciences, University of Exeter, UK
- 8. University of Leeds, National Institute for Health and Care Research Clinical Research Network, UK
- 9. Primary Care Research Centre, University of Southampton, Southampton, UK
- 10. Centre for Trials Research, Cardiff University, UK
- 11. Department of Pharmacology, University of Liverpool, Liverpool, UK
- 12. Lifespan and Population Health Unit, University of Nottingham School of Medicine, Nottingham, UK
- 13. Oxford NIHR Biomedical Research Centre, UK
- 14. Chinese Academy of Medicine Oxford Institute, University of Oxford, UK
- 15. Nuffield Department of Orthopaedics, Rheumatology and Musculoskeletal Sciences, University of Oxford, Oxford, UK
- 16. Windrush Medical Practice, Witney, UK
- 17. National Institute for Health and Care Research, Thames Valley and South Midlands Clinical Research Network, UK
- 18. Royal College of General Practitioners, London, UK

Corresponding author

Stavros Petrou

ORCID: 0000-0003-3121-6050 stavros.petrou@phc.ox.ac.uk

Nuffield Department of Primary Care Health Sciences, University of Oxford, Oxford, UK

^{*}Co-senior authors

ABSTRACT

Background: The cost-effectiveness of molnupiravir, an oral antiviral for early treatment of SARS-CoV-2, has not been established in vaccinated populations.

Aim: To evaluate the cost-effectiveness of molnupiravir relative to usual care alone among mainly vaccinated community-based people at higher risk of severe outcomes from COVID-19 over six months.

Design and setting: Economic evaluation of the PANORAMIC trial in the UK.

Method: A cost-utility analysis that adopted a UK National Health Service and personal social services perspective and a six-month time horizon was performed using PANORAMIC trial data. Cost-effectiveness was expressed in terms of incremental cost per quality-adjusted life year (QALY) gained. Sensitivity and subgroup analyses assessed the impacts of uncertainty and heterogeneity. Threshold analysis explored the price for molnupiravir consistent with likely reimbursement.

Results: In the base case analysis, molnupiravir had higher mean costs of £449 (95% confidence interval [CI] 445 to 453) and higher mean QALYs of 0.0055 (95% CI 0.004 to 0.007) than usual care (mean incremental cost per QALY of £81190). Sensitivity and subgroup analyses showed similar results, except those aged \geq 75 years with a 55% probability of being cost-effective at a £30000 per QALY threshold. Molnupiravir would have to be priced around £147 per course to be cost-effective at a £15000 per QALY threshold.

Conclusion: Molnupiravir at the current cost of £513 per course is unlikely to be cost-effective relative to usual care over a six-month time horizon among mainly vaccinated COVID-19 patients at increased risk of adverse outcomes, except those aged \geq 75 years.

(248/250 words)

Key words: COVID-19, cost-effective, molnupiravir

HOW THIS FITS IN

Previous cost-effectiveness analyses of molnupiravir versus usual care among a mainly unvaccinated population had mixed conclusions and there are no trial-based economic evaluation of molnupiravir or on a vaccinated population published thus far. Molnupiravir at its current published price of £513 per course is unlikely to be cost-effective relative to usual care from the UK NHS and personal social services (PSS) perspective or societal perspective over a six-month time horizon among non-hospitalised adults with COVID-19 at increased risk of adverse outcomes. However, molnupiravir could be cost-effective relative to usual care at a cost-effectiveness threshold of £30000 per quality-adjusted life year (QALY) among people aged 75 years and above when an NHS and PSS perspective is adopted. The price of molnupiravir would have to drop to one-third or less than current market price to be costgs frc Jund ant effective relative to usual care from an NHS and PSS perspective. Findings from this study will help inform procurement strategies and influence policy making around antiviral treatments

INTRODUCTION

Globally, the coronavirus disease (COVID-19) pandemic has infected more than 676 million people and resulted in more than 14.9 million excess deaths between 2020 and 2021.(1,2) It has also adversely impacted economies worldwide as a result of public health measures and social distancing to mitigate the spread of COVID-19.(3) In particular, the UK reported a record fall in real GDP of nearly 10% in 2020, which was greater than most advanced economies in Europe and North America.(3) Furthermore, persisting symptoms that arise from COVID-19 and last at least four weeks after acute infection have adversely affected the day-to-day activities of 1.5 million people in the UK, with 20% being "limited a lot" in their day-to-day activities.(4)

Although several COVID-19 vaccines are highly effective in reducing the incidence of serious consequences of COVID-19, namely hospitalization and death,(5,6) they cannot eliminate the disease, and evidence from previous studies(7–9) have highlighted the need to initiate treatment for COVID-19 with antivirals/antibodies as soon as possible after the onset of symptoms. It also suggests that the treatment should ideally be "readily available and easily administered by the patients themselves" in the community.(10)

Molnupiravir is a small-molecule ribonucleoside prodrug of N-hydroxycytidine (NHC) with direct antiviral activity against SARS-CoV-2 and other RNA viruses and was approved in the UK for emergency use in November 2021 for the treatment of COVID-19.(11) Previous studies(10,12) have examined the clinical effectiveness of molnupiravir in non-hospitalised patients, where molnupiravir was found to reduce the risk of hospitalization or death in at-risk, unvaccinated adults with COVID-19(10) but not amongst a mainly vaccinated population with COVID-19.(12) However, its cost-effectiveness remains undetermined in this population. Therefore, this study aimed to compare the cost-effectiveness of molnupiravir plus usual care versus usual care alone among community-based people at high risk of more severe COVID-19 outcomes, using data from the Platform Adaptive trial of NOvel antiviRals for eArly treatMent of covid-19 In the Community (PANORAMIC) trial.

METHODS

Background of trial

The PANORAMIC trial (ISRCTN30448031) was a national, multicentre, primary care, open-label, multigroup, prospective, platform adaptive trial of early treatments for COVID-19 in the UK, which has a National Health Service (NHS) that provides publicly funded healthcare, primarily free of charge at the point of use. Full details of the clinical trial including its sample size requirements, sampling procedures and clinical outcomes are published elsewhere.(12) In brief, the participants included were people in the community (i.e., not in hospital) aged 50 years or older (or 18 years or older with relevant comorbidities) that had COVID-19 symptoms started within the previous five days, and had a positive polymerase chain reaction (PCR) or rapid antigen SARS-CoV-2 test within the past seven days. Participants were randomly assigned on a 1:1 basis to receive oral 800 mg molnupiravir twice daily for 5 days plus usual care or usual care only. The study was unblinded (no placebo control), and evaluated molnupiravir from December 8, 2021 to April 27, 2022 by which time 99% (25508/25783) of participants had been vaccinated at least once, with a mode of three vaccine doses per vaccinee.

The Consolidated Health Economic Evaluation Reporting Standards (CHEERS) 2022 guidelines(13) are followed when reporting this health economic evaluation, in a format appropriate to stakeholders and policy makers.

Measurement of resource use

Resource use data was collected through two main sources. First, trial data was obtained from participants by online daily diaries completed over the first 28 days post-randomisation, and online questionnaires were completed by participants at three- and six-month post-randomisation. The online questionnaires reported resource use between 28 days and three months post-randomisation, and subsequently between three- and six-months post-randomisation respectively. Non-responders were telephoned on days 7, 14, and 28, as well as at months 3 and 6 where applicable. Second, we used routine electronic healthcare data extracted from national routine electronic healthcare databases, including Hospital Episode Statistics (HES) for England (April 2023 dataset), the Secure Anonymised Information Linkage (SAIL) Databank for Wales (March 2023 dataset), the electronic Data Research and Innovation Service (eDRIS) for Scotland (January 2023 dataset), and data provided by the HSC Business Services Organisation (BSO) Honest Broker Service (HBS) in Northern Ireland (May 2023 dataset).

The type and frequency of use of primary care (i.e. general practitioner, practice nurse, NHS 111, ambulance service, community nurse, physiotherapist, counsellor, social worker, home carer, and occupational therapist) and secondary care (i.e. hospital admission, emergency care, and hospital respiratory outpatient clinic) services due to symptoms associated with COVID-19 was recorded in the daily diaries and trial questionnaires. Secondary care resource use data collected as part of the participant-completed research instruments was complemented and validated by data extracted from national routine electronic healthcare databases from each of the UK nations. Participants also recorded time off work due to symptoms associated with COVID-19 in the three- and six-month follow-up questionnaires.

Where there was a divergence of resource use estimates extracted from alternative data sources, the following hierarchy for selecting the preferred source of resource use data was adopted. For hospitalisations, the primary data source was participant-reported data recorded in the trial hospitalisation case report form while the secondary data source came from the routine electronic healthcare datasets. This approach, which mirrored the approach adopted by the trial's Master Statistical Analysis Plan (MSAP), was chosen due to a data reporting lag in the routine electronic healthcare databases as observed in a similar trial (i.e. PRINCIPLE trial(14)). Furthermore, a comprehensive review of self-reported utilisation of health care services by Bhandari and Wagner¹³ noted that "respondents had better recall for major events such as hospitalisation versus physician visits" when self-reported data were compared to data reported in health records. Since it was also noted in this review that "self-report accuracy increases for inpatient visits compared to outpatient visits",(15) routine healthcare data was the primary source for all hospital-related resource use except hospitalisations where participant-reported data was the primary source. As the routine healthcare data did not capture non-hospital resource use (i.e. community-related resource use), only participant-reported data was used in our analysis for these resource categories.

Valuation of resource use

All resource use estimates were valued in monetary terms using the latest and most appropriate UK unit costs or participant valuations estimated at the time of analysis (Supplementary Table 1). Adjustments were made for inflation to financial year 2020/21 prices using the Personal Social Services Research Unit (PSSRU) Hospital & Community Health Services (HCHS) Index(16) where applicable. The purchase price of molnupiravir (at £513 per course) was obtained from publicly available data.(17) NHS reference costs(18) were employed to value hospital resource use (e.g. inpatient visits that included day cases and longer stays [i.e. elective

and non-elective admissions], emergency department visits and outpatient attendances) while the PSSRU Unit Costs of Health and Social Care(16) compendium was used to value community health and social service resource inputs. The costs for each hospital event extracted from the routine datasets were estimated by linking the Healthcare Resource Group (HRG) codes for each inpatient and day case admission, outpatient attendance and accident and emergency (A&E) visit with NHS reference costs(18) for the financial year 2020/21. Unit costs of medications were obtained from the Prescription Cost Analysis database.(19) The median national wage obtained from the Office for National Statistics(20) was used for the valuation of participants' work losses.

Measurement of outcomes

The primary measure of health consequence was the quality-adjusted life-year (QALY) derived from utility scores that were obtained using the EQ-5D-5L health-related quality of life instrument.(21) The EQ-5D-5L instrument facilitates the generation of a utility score that reflects the value of a person's health-related quality of life on a cardinal scale where zero represents death and one represents full health. A utility score refers to the preference value for any particular set of health outcomes. The EQ-5D-5L descriptive system consists of five health dimensions (mobility, self-care, usual activity, pain/discomfort, and anxiety/depression) each with five levels of health status to choose from (no problems, slight problems, moderate problems, severe problems, and extreme problems). The EQ-5D-5L also contains a visual analogue scale (VAS), which is a non-preference based quantitative measure of health outcome that records a participant's self-rated health on a scale indexed at zero, representing the worst health imagined, and 100 representing the best health imagined. EQ-5D-5L measurements were recorded using the daily diaries and trial questionnaires at baseline, 14-days, 28 days, and three-and six-months post-randomisation.

Valuation of outcomes

Utility scores were derived from responses to the EQ-5D-5L descriptive system. UK utility values were derived using the approach recommended by the National Institute for Health and Care Excellence (NICE),(22) which currently consists of applying a validated mapping function onto the UK EQ-5D-3L tariff set that has been developed by the NICE Decision Support Unit.(23) For the primary analysis, QALYs were calculated as the area under the baseline-adjusted utility curve across each time point of assessment using the trapezoidal rule.(24)

Data cleaning

Face validity tests were conducted on the study data (e.g. to identify misspelt text) and checked against the source documents according to the Data Management Plan. Records of resource use across different time-points were also cross-checked to ensure that there was no duplication. Corrections made were documented in the statistical code. Free-text entries reported by patients in the "Others" field of the resource use questionnaires captured the use of other health and social services not listed as any of the options in the questionnaires. These resource inputs were cleaned and subsequently valued using the relevant unit costs described in the 'Valuation of resource use' section.

Missing data

Following the methodological guidance described by Faria et al(25) to ascertain the nature and pattern of missing data, the data was treated as missing at random (MAR) and the multiple imputation method was used to impute missing costs and utility scores. This was done using chained regression equations predicting missing values from the observed covariates (observed

responses of participants) and creating sets of multiple datasets containing possible values for missing observations.(26) Pooled estimates were then computed using Rubin's rules(25) to obtain overall mean estimates of the costs and utility scores per participant.

Mean imputation by treatment arm was used for missing baseline covariates. Multiple imputation for QALYs was performed at the individual utility score-level across the entire follow-up period. Multiple imputation for costs was performed at total cost-level (e.g. mean total cost from the NHS and PSS perspective) for individual participants at each follow-up time point. The multiple imputation was performed using Amelia II in R.(27) This multiple imputation package has been shown to outperform other packages such as NORM, MICE and SPSS MI.(28) Independent variables included in the imputation models consisted of treatment allocation and baseline covariates such as age at randomisation, gender, ethnicity, nation the participant was recruited from, smoking status, presence of comorbidities, presence of major symptoms, use of inhaled corticosteroids, vaccination status, swab positivity status, NHS priority category and EQ-5D VAS score. This imputation was run 25 times according to the 'rule of thumb' that suggests that the number of imputations should be similar to the percentage of incomplete cases.(29)

Data analysis

The base case analysis included a within-trial analysis using imputed data that consisted of all randomised participants, which is in accordance with the "intention to treat" (ITT) principle, taking a six-month time horizon from an NHS and PSS perspective. All the costs, except the values placed on lost productivity from time off work, were included in the base case analysis under the NHS and PSS perspective. All analyses were carried out using R version 4.2.(30) The economic evaluation was prospectively planned and detailed within a 'Health Economic Analysis Plan' (HEAP). The HEAP was finalised and approved by the Trial Steering Committee before unblinding.

Costs and QALYs were not discounted to present values because the follow-up period was less than one year. Estimates of resource use were summarised by treatment allocation group and follow-up period and differences between groups were analysed using t-tests for continuous variables and Pearson chi-squared (χ^2) test for categorical variables. Means and standard errors for values of each cost category were estimated by treatment allocation and follow-up period. Mean differences in total costs and utility scores between the treatment arms were estimated using t-tests and bootstrap 95% confidence intervals (CI) that were computed based on 10000 replications. The bootstrap used Monte Carlo simulations to resample datasets based on the original data. A two-sided significance level of 0.05 was used throughout.

Cost and QALY data were combined to calculate incremental cost-effectiveness ratios (ICERs) and net monetary benefit (NMB) statistics from the NHS and PSS perspective in the base case analysis. A seemingly unrelated regression model was fitted to the imputed data to estimate total costs and total QALYs in each treatment arm over the six-month follow-up period. This approach allows for correlation between costs and outcomes and estimates the two regression equations jointly, potentially improving the precision of the estimates. The model was adjusted using the stratification factors (i.e. age, vaccination status and comorbidity status). Incremental cost-effectiveness thresholds of £20000 and £30000 per QALY were used as recommended by NICE.(31) An additional £15000 per QALY cost-effectiveness threshold was also included to reflect recent trends in healthcare decision-making.(32)

Uncertainty analysis

A nonparametric bootstrapping approach was used to determine the level of sampling uncertainty surrounding the mean ICER by generating 10000 estimates of incremental costs and benefits. Decision uncertainty was characterised by estimating the probability that each treatment option was cost-effective at different cost-effectiveness thresholds, including the threshold values of £15000 per QALY, £20000 per QALY and £30000 per QALY described above, and displayed graphically using cost-effectiveness acceptability curves (CEACs).

Sensitivity analysis

Three sensitivity analyses were conducted in this study. First, the study perspective was broadened to a societal perspective that included economic values placed on lost productivity. Second, complete case analysis was used to assess the impact of missing data on the ICERs. Third, we explored the price per treatment course of molnupiravir at which it should be recommended for reimbursement on cost-effectiveness grounds assuming incremental cost-effectiveness thresholds of £15000, £20000 and £30000 per QALY. The latter analysis adopted an NHS and PSS perspective and used same approaches to imputing missing data and accounting for correlation between costs and outcomes as the baseline analysis. The threshold analysis was conducted as there was no NHS indicative price for molnupiravir at the time of writing.

Subgroup analysis

Subgroup analyses were conducted to explore potential heterogeneity in the incremental cost-effectiveness of molnupiravir. The subgroup analyses were specified a priori in accordance with the MSAP(12) and the HEAP as outlined in Supplementary Table 2.

A post-hoc subgroup analysis of participants aged 75 years and above was also included as molnupiravir was found to be cost-effective relative to usual care among participants aged 75 years and above at an upper cost-effectiveness threshold of £30000 per QALY. The key results are presented in the later sections of this manuscript while the detailed results are presented in the Supplementary Material (pp.20-28).

Patient and public involvement

The underpinning PANORAMIC trial involved patients and members of the public in a number of ways, including the refinement of study question, and the design and implementation of patient facing documents as described in the trial protocol(33). We also intend to disseminate the main results to trial participants and the public and have sought the PANORAMIC trial's patient and public involvement members in the interpretation and development of appropriate methods of dissemination.

RESULTS

Completion rate of resource use and EQ-5D-5L

Between December 8, 2021 and April 27, 2022, 12 821 participants were randomised to molnupiravir with usual care and 12 962 participants were randomised to usual care alone. The baseline characteristics of the participants by treatment arm are summarised in Supplementary Table 3. The mean age of the participants was 56.7 years (SE 0.1) in the molnupiravir arm and 56.5 years (SE 0.1) in the usual care arm. Baseline characteristics were similar between the treatment arms. Participants were predominantly female (15 099/25 783, 59%), had comorbidities (17 759/25 783, 69%) and received at least three doses of a SARS-CoV-2 vaccine (24 356/25 783, 94%).

A breakdown of completion rates by resource use category (from an NHS and PSS perspective) and EQ-5D-5L measure from baseline to six-months' post-randomisation is presented in Supplementary Table 4. There were 7 822 (61%) participants in the molnupiravir arm, and 6 984 (54%) participants in the usual care arm that had complete resource use and EQ-5D-5L data across all time-points. The data was non-monotonic as a few participants with missing data at one follow-up time-point had completed questionnaires at subsequent time-points.

Health and social care resource utilisation and time off work

In general, there were no statistically significant differences in health and social care resource utilisation between the treatment arms during each period of follow-up (Supplementary Table 5) in the available case analysis. The exceptions were that NHS 111 calls and general practitioner (GP) contacts were lower in the molnupiravir arm than in the usual care arm during the first 28 days after randomisation. Those in the usual care arm were more likely to use NHS 111 (-0.024 contacts [95%CI -0.032 to -0.016]; p-value <0.001) and contact their GPs for their conditions (-0.092 contacts [95%CI -0.12 to -0.067]; p-value <0.001) than those in the molnupiravir arm. Those in the molnupiravir arm also reported fewer contacts with other types of services reported in the free-text entries than those in the usual care arm (-0.027 contacts [95%CI -0.043 to -0.011]; p-value=0.001).

Between 28-days and three-months post-randomisation, participants in the molnupiravir arm reported fewer GP video consultations (-0.0043 contacts [95%CI -0.0084 to -0.0007]; p-value=0.026), practice nurse consultations (-0.012 [95%CI -0.021 to -0.0031]; p-value=0.009), and less time off work (-0.30 days [95%CI -0.54 to -0.070]; p-value=0.010) than participants in the usual care arm.

Participants in the molnupiravir arm reported more respiratory outpatient visits (0.0076 contacts [95%CI 0.0021 to 0.013]; p-value=0.007) and more social worker visits (0.0007 contacts [95%CI 0.0002 to 0.0015]; p-value=0.033) than participants in the usual care arm, but fewer community nurse consultations (-0.006 contacts [95%CI -0.010 to -0.0020]; p-value=0.007), between three-months and six-months post-randomisation.

The mean length of hospital stay was not statistically significantly different between the molnupiravir arm and usual care arm at the different time-points (Supplementary Table 6).

Costs

The mean cost of hospitalisation, which consisted of the cost of admitted patient care and critical care, was the main cost driver among the resource items across the time-points in the available analysis. Overall, there were no statistically significant differences in mean NHS and PSS costs, or economic values associated with time off work between the treatment arms during each period of follow-up (Supplementary Table 7). The exceptions were the mean cost of NHS 111 calls (-£2.1 [95%CI -2.9 to -1.4]; p-value <0.001), GP contacts (-£3.6 [95%CI -4.6 to -2.6]; p-value <0.001), and other types of services reported in the free-text entries (-£6.0 [95%CI -9.8 to -2.5]; p-value=0.001), which were lower in the molnupiravir arm than in the usual care arm during the first 28 days after randomisation.

Between 28-days and three-months post-randomisation, participants in the molnupiravir arm had a lower mean cost of GP video consultations (-£0.16 [95%CI -0.32 to -0.027]; p-value=0.026), practice nurse consultations (-£0.080 [95%CI -0.14 to -0.021]; p-value=0.009), and valuation of time off work (-£37 [95%CI -66 to -10]; p-value=0.009) than participants in the usual care arm.

Between three- and six-months post-randomisation, participants in the molnupiravir arm incurred higher mean respiratory outpatient costs (£1.1 [95%CI 0.24 to 2.0]; p-value=0.014) and social worker costs (£0.006 [95%CI 0.0015 to 0.012]; p-value=0.033), but had lower community nurse consultation costs (-£0.039 [95%CI -0.069 to -0.013]; p-value=0.007), compared to participants in the usual care arm.

Health utilities

In the available case analysis (Supplementary Table 8) of EQ-5D-5L utility scores, participants in the molnupiravir arm had a higher mean EQ-5D-5L utility score than those in the usual care arm at 14 days (0.0087 [95%CI 0.0038 to 0.013]; p-value=0.001) and three months (0.0066 [95%CI 0.0014 to 0.012]; p-value=0.012) post-randomisation. There was no statistically significant difference in mean EQ-5D-5L utility scores between the treatment arms at six months post-randomisation (0.0033 [95%CI -0.002 to 0.009]; p-value=0.24). The EQ-5D-5L VAS score was statistically significantly higher in the molnupiravir arm than the usual care arm ($p \le 0.0001$) at all follow-up time-points.

Cost-effectiveness results

The incremental cost-effectiveness analysis results for molnupiravir versus usual care are presented in Table 1 for the base-case analysis using the imputed dataset and for each of the sensitivity, selected subgroup and post-hoc subgroup analyses. The table also presents the probability that molnupiravir is cost-effective relative to usual care at different recommended cost-effectiveness thresholds. The remaining subgroup analyses are presented in Supplementary Table 9.

The base-case analysis showed that molnupiravir was not cost-effective relative to usual care at the recommended cost-effectiveness thresholds from an NHS and PSS perspective; participants in the molnupiravir arm had £449 (95% confidence interval (CI) 445 to 453) higher mean costs and generated 0.0055 (95%CI 0.0044 to 0.0067) higher mean QALYs than usual care, resulting in a mean ICER of £81190 per QALY gained. The 95% confidence ellipse for the simulated ICER values fell above the upper range of the recommended cost-effectiveness threshold of £30000 per QALY (Figure 1A) and its mean NMB was negative (Figure 1B). The probability of molnupiravir being cost-effective compared to usual care was zero at cost-effectiveness thresholds of £15000, £20000 and £30000 per QALY (Figure 1C). Therefore, the base-case analysis indicated that molnupiravir was unlikely to be cost-effective relative to usual care.

Overall, this finding was robust to all sensitivity and subgroup analyses, which showed a similar finding that molnupiravir was not cost-effective relative to usual care over six months of follow-up (Table 1). In particular, those in the molnupiravir arm with immune disorders had higher mean costs (£694, 95%CI 686 to 701) and similar mean QALYs (-0.0006, 95%CI - 0.0052 to 0.0042) than those in the usual care arm, hence 'dominated' in health economics terms. This finding was also observed among people that had four or more doses of vaccination as this group of people were likely to have immune disorders.

However, there was a 54% probability of molnupiravir being cost-effective relative to usual care for people aged 80 years and above at a cost-effectiveness threshold of £30000 per QALY, as seen in the subgroup group analysis by age group (NHS priority category 2 [i.e. aged 80 years and above]). Among those aged between 75 years and 80 years (i.e. NHS priority category 3), molnupiravir had a 55% probability of cost-effectiveness relative to usual care,

assuming a £30000 per QALY cost-effectiveness threshold. The post-hoc subgroup analysis of participants aged 75 years and above showed that molnupiravir had a probability of 55% of being cost-effective relative to usual care at the £30000 per QALY cost-effectiveness threshold (ICER: £27 129 per QALY gained).

The post-hoc subgroup analysis of participants aged 75 years and above showed that the main cost driver was admitted patient care during the first 28 days post-randomisation. Participants in the molnupiravir arm aged 75 years and above reported a statistically significant lower mean number of admitted patient care (-0.032 contacts [95%CI -0.057 to -0.0087]; p-value 0.009) during the first 28 days post-randomisation and a statistically significant shorter mean length of hospital stay (-0.13 days, [95%CI -0.25 to -0.029]; p-value 0.020) as depicted in Tables S10 and S11 respectively. This translated to a mean cost difference of -£131 (95%CI -217 to -54; p-value 0.002) for admitted patient care between those in the molnupiravir and usual care arms during the first 28 days (Supplementary Table 13). This finding represents an additional 26 admitted patients in the usual care arm during the first 28 days, so it is likely to be reasonably robust. Participants in the molnupiravir arm aged 75 years and above also had higher mean EQ-5D-5L utility and VAS scores at each stage of follow-up, although these differences were not statistically significant (Supplementary Table 14).

The threshold analysis that investigated the acquisition price for molnupiravir at which it would be cost-effective is depicted in Figure 2. It showed that the price of molnupiravir would have to be set around £147, £174 or £230 per 5-day course to be cost-effective at cost-effectiveness thresholds of £15000, £20000 and £30000 per QALY, respectively.

DISCUSSION

Summary

Our analysis was based on the largest randomised trial yet, involving community-based people vaccinated against SARS-CoV-2 infection who are at increased risk of adverse COVID-19 outcomes and unwell with COVID-19. It showed that molnupiravir is unlikely to be cost-effective relative to usual care from either a UK NHS and PSS perspective or a UK societal perspective over the first six months after randomisation at an acquisition price of £513 per course. This finding was consistent in the sensitivity and subgroup analyses conducted. However, the analyses also showed that molnupiravir might be cost-effective relative to usual care among people aged 75 years and above if a cost-effectiveness threshold of £30000 per QALY is adopted. The post-hoc subgroup analysis showed that molnupiravir had a 55% probability of being cost-effective relative to usual care, likely supporting the treatment recommendation of the Australian Government Department of Health and Aged Care for people residing in residential aged care facilities.(34)

Deviation from health economics analysis plan

There are two areas in this report that differed from our pre-specified HEAP. First, we have not expressed cost-effectiveness in terms of incremental cost per hospitalisation or death prevented as this outcome is restricted to the first 28 days post-randomisation and the 28-day time horizon may not be long enough to capture the full benefits of molnupiravir, especially that of persisting symptoms. Second, as noted, we included a post-hoc subgroup analysis of those aged 75 years following results from the pre-specified sub-group analyses indicating a likelihood that molnupiravir is cost-effective in specific elderly age groups identified as NHS priority categories.

Strengths and limitations

Although the economic evaluation was based on a large prospective, platform adaptive trial, which avoided many of the selection biases that characterised comparative studies, (35,36) and included a 'usual care' comparator that restricted the potential for protocol-driven resource use, it is not without its limitations. First, and notably, the short time horizon of the trial that extended to six months' post-randomisation. There is a possibility that our analyses failed to capture the economic consequences of long-term symptoms of COVID-19 and that longer-term follow-up of trial participants will rebalance the cost-effectiveness calculus. This may be the subject of future PANORAMIC analyses. Second, we assumed that the unit costs of resource inputs are applicable to all the nations of the UK due to limited nation-specific unit cost compendia available in the devolved nations. Third, resource use and hospitalisation rates may be underestimated as patients with the highest risk of severe outcomes were excluded from this study for receiving treatment outside of this trial. Furthermore, existing economic tools did not allow us to value lost time amongst people who were not active in the labour market (e.g. retired or unemployed). Given that molnupiravir was associated with less time off work, it is plausible that it also had positive effects on the use of leisure time and other time uses in those that were not in active employment. If this were the case, the cost-effectiveness estimates that we have presented should be viewed as conservative. Next, further studies that are specifically targeted at the elderly and that are adequately sized may be required to generate more precise estimates of cost-effectiveness than those presented here. Last, the trial was open-label so differences in self-reported health status could be due to placebo effects.

Comparison with existing literature

This is the first within-trial cost-utility analysis involving molnupiravir for the treatment of COVID-19. Previous studies had examined the cost-effectiveness of molnupiravir versus standard care used decision-analytic modelling with contrasting results. Jo et al(36) found that molnupiravir was unlikely to be cost-effective in terms of avoidance of hospital/ICU admissions relative to standard care from the Korean health system perspective in a mainly unvaccinated population over one year. Wai et al(37) found an incremental cost-effectiveness ratio of USD493 345 (or £400 349 using an exchange rate of 1 USD=0.8115 GBP in 2022(38)) per death averted for molnupiravir versus standard care among patients with mild-to-moderate COVID-19 and unknown vaccination status in the outpatient setting over a 28-day time horizon. This would make molnupiravir unlikely to be cost-effective relative to standard care using the NICE recommended threshold of £20000 to £30000 per OALY gained. In contrast, Goswami et al(35) found that molnupiravir was likely to be cost-effective relative to standard care from the US payer perspective over a lifetime time horizon among an unvaccinated population. However, all studies included direct medical costs only while our study encompassed direct medical costs, direct non-medical costs and indirect costs incurred by patients with COVID-19. Furthermore, due to differences in vaccine coverage, and the organisation and delivery of health systems, the findings from the earlier studies are unlikely to be generalisable to the UK health system setting.

Implications for research and/or practice

In conclusion, whilst our overall finding showed that molnupiravir is unlikely to be costeffective in the studied population, there might be a subgroup of patients (i.e. people aged 75 years and above) for which molnupiravir is cost-effective. PANORAMIC is a platform trial that allows potentially competing treatments (e.g. nirmatrelvir/ritonavir) to be added to the platform and their relative cost-effectiveness to be assessed. Findings from this study will help inform procurement strategies and influence policy making around antiviral treatments for COVID-19. Incorporation of the economic consequences of longer-term persisting symptoms beyond the six-month time horizon adopted by this study or a reduction in the market price of molnupiravir may widen the patient groups for which molnupiravir is likely to be cost-effective.

PANORAMIC Trial Collaborators

Meena Patil, Monique Andersson, Sarah Barrett, Clare Bateman, Nicholas Berry, Judith Breuer, Michelle Detry, Mark Fitzgerald, David Lowe, Joe Marion, Mahendra G Patel, Christina Saunders, Benjamin Saville, Joseph Standing, Andrew Ustianowski, Akosua A Agyeman, Tanveer Ahmed, Damien Allcock, Adrian Beltran-Martinez, Oluseye E Benedict, Nigel Bird, Laura Brennan, Julianne Brown, Gerard Burns, Mike Butler, Zelda Cheng, Ruth Danson, Nigel de Kare-Silver, Devesh Dhasmana, Jon Dickson, Serge Engamba, Stacey Fisher, Robin Fox, Eve Frost, Richard Gaunt, Sarit Ghosh, Ishtiaq Gilkar, Ivy Raymundo-Wood, Anna Goodman, Steve Granier, Aleksandra Howell, Iqbal Hussain, Simon Hutchinson, Marie Imlach, Greg Irving, Nicholas Jacobsen, James Kennard, Umar Khan, Kyle Knox, Christopher Krasucki, Tom Law, Rem Lee, Nicola Lester, David Lewis, James Lunn, Claire I Mackintosh, Mehul Mathukia, Patrick Moore, Seb Morton, Daniel Murphy, Rhiannon Nally, Chinonso Ndukauba, Olufunto Ogundapo, Henry Okeke, Amit Patel, Kavil Patel, Ruth Penfold, Satveer Poonian, Olajide Popoola, Alexander Pora, Vibhore Prasad, Rishabh Prasad, Omair Razzag, Scot Richardson, Simon Royal, Afsana Safa, Satash Sehdev, Tamsin Sevenoaks, Divya Shah, Aadil Sheikh, Vanessa Short, Baljinder S Sidhu, Ivor Singh, Yusuf Soni, Chris Thalasselis, Pete Wilson, David Wingfield, Michael Wong, Maximillian N J Woodall, Nick Wooding, Sharon Woods, Joanna Yong, Francis Yongblah, Azhar Zafar.

Funding

This project is funded by the NIHR (NIHR135366). The views expressed are those of the author(s) and not necessarily those of the NIHR or the Department of Health and Social Care.

Ethical approval

The UK Medicines and Healthcare products Regulatory Agency and the South Central-Berkshire Research Ethics Committee of the Health Research Authority approved the trial (Ref. 21/SC/0393).

Competing interests

This study was funded by the NIHR (NIHR135366). The only co-author to have received funding (paid to his institution) from Merck, the manufacturer of molnupiravir, was SK but SK had no access to trial data and is a member of the Trial Management Group who remained blinded during the trial. KH and SP are co-investigators on this grant, and DMI was a co-applicant. CCB received support as an NIHR senior investigator, from the NIHR Community Healthcare Medtech and In-Vitro Diagnostics Co-operative, and from the NIHR Health Protection Research Unit on Health Care Associated Infections and Antimicrobial Resistance. RH is part-funded by the NIHR Applied Research Collaboration. GH is funded by an NIHR advanced fellowship and by the NIHR Community Healthcare Medtech and In-Vitro Diagnostics Co-operative (MIC). JD is funded by the Wellcome Trust PhD programme for primary care clinicians (216421/Z/19/Z). SP receives support as an NIHR senior investigator (NF-SI-0616-10103) and from the UK NIHR Applied Research Collaboration Oxford and

Thames Valley. OAG receives funding from the European Clinical Research Alliance on Infectious Diseases (project number 101046109). HA is supported by an NIHR Advanced Fellowship funded by Health and Care Research Wales. OvH has received an NIHR Development and Skills Personal Award. NF reports receiving NIHR grant funding. ML and PL report funding from the NIHR for PANORAMIC. JSN-V-T was seconded to the Department of Health and Social Care, England from October, 2017, to March, 2022, and reports lecture fees from Gilead and fees for participation on an advisory board for F Hoffmann-La Roche after March 2022. From May 2023, JSN-V-T reports an ongoing consultancy arrangement with Moderna Therapeutics Inc. KH was a member of the Health Technology Assessment General Committee and Funding Strategy Group (2016-2022), and Research Professors Funding Committee at the UK National Institute for Health and Care Research (NIHR), received a grant from AstraZeneca (paid to their institution) to support a trial of Evusheld for the prevention of COVID-19 in high-risk individuals, and is an independent member of the independent data monitoring committee for the OCTAVE-DUO trial of vaccines in individuals at high risk of COVID-19. DBR has received consulting fees from OMASS Therapeutics and has a leadership and fiduciary role in the Heal-COVID trial TMG.ML is a member of the data monitoring and ethics committee of RAPIS-TEST (NIHR efficacy and mechanism evaluation). SK reports grants from GlaxoSmithKline (GSK), ViiV, Ridgeback Biotherapeutics, Vir, Merck (all paid to his institution), speaker and consulting fees from ViiV, Pfizer, and GSK and donations of drugs for clinical studies from ViiV Healthcare, Toyama, and GlaxoSmithKline. NPBT has received payment for participation on an advisory board from MSD (before any knowledge or planning of this trial). OvH has received consulting fees from MindGap (fees paid to Oxford University Innovation), has participated on data safety monitoring boards or advisory boards for the CHICO trial, and has an unpaid leadership or fiduciary role in the British Society of Antimicrobial Chemotherapy. NF has received consulting fees from Abbott Diagnostics and GlaxoSmithKline, is a member of the PRINCIPLE trial data safety monitoring board and the NIHR Health Technology Assessment General Funding Committee, and has stocks in Synairgen. All other authors declare no competing interests.

Acknowledgements

We thank all participants in the study, all participating general practices, NHS COVID-19 treatment services, and other health and social care organisations supporting the trial for their work and support, our patient and public involvement contributors, the trial steering and data monitoring and safety committees, primary care colleagues in the NIHR Clinical Research Network (lead network: Thames Valley and South Midlands CRN), Health and Care Research Wales, NHS Research Scotland, the Health and Social Care Board in Northern Ireland, the NIHR, and the Therapeutics Task Force, NHS DigiTrials, the Intensive Care National Audit and Research Centre, Public Health Scotland, the National Records Service of Scotland, the Secure Anonymised Information Linkage at the University of Swansea, and Health and Social Care Northern Ireland. The views expressed in this article are the authors' and not necessarily those of the NIHR or the Department of Health and Social Care. For the purpose of open access, the author has applied a CC BY public copyright licence to any Author Accepted Manuscript version arising from this submission.

Data availability

Qualifying researchers who wish to access our data should submit a proposal with a valuable research question. Proposals will be assessed by a committee formed from the trial management group, including senior statistical and clinical representation. Data will be shared

in accordance with the data sharing policy of Nuffield Department of Primary Care Health Sciences.

REFERENCES

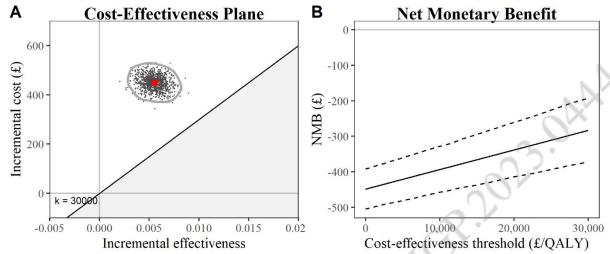
- Center for Systems Science and Engineering (CSSE) at Johns Hopkins University (JHU). COVID-19 dashboard [Internet]. 2023. Available from: https://www.arcgis.com/apps/dashboards/bda7594740fd40299423467b48e9ecf6 (accessed 28 Nov 2023).
- World Health Organization. 14.9 million excess deaths associated with the COVID-19 pandemic in 2020 and 2021 [Internet]. 2022. Available from: https://www.who.int/news/item/05-05-2022-14.9million-excess-deaths-were-associated-with-the-covid-19-pandemic-in-2020-and-2021 (accessed 28 Nov 2023).
- 3. Office for Budget Responsibility. International comparisons of the economic impact of the pandemic [Internet]. 202. Available from: https://obr.uk/box/international-comparisons-of-the-economic-impact-of-the-pandemic (accessed 28 Nov 2023).
- Office for National Statistics. Prevalence of ongoing symptoms following coronavirus (COVID-19) infection in the UK: 30 March 2023 [Internet]. 2023. Available from:
 https://www.ons.gov.uk/peoplepopulationandcommunity/healthandsocialcare/conditionsanddiseases/bul letins/prevalenceofongoingsymptomsfollowingcoronaviruscovid19infectionintheuk/30march2023 (accessed 28 Nov 2023).
- 5. Wagner CE, Saad-Roy CM, Morris SE, et al. Vaccine nationalism and the dynamics and control of SARS-CoV-2. Science. 2021;373(6562).
- 6. Nguyen KH, Nguyen K, Corlin L, Allen JD, Chung M. Changes in COVID-19 vaccination receipt and intention to vaccinate by socioeconomic characteristics and geographic area, United States, January 6 March 29, 2021. Ann Med. 2021;53(1):1419–28.
- 7. Arribas JR, Bhagani S, Lobo SM, et al. Randomized Trial of Molnupiravir or Placebo in Patients Hospitalized with Covid-19. NEJM Evidence. 2021;1(2).
- 8. Hurt AC, Wheatley AK, Russell CJ, Govorkova EA. Neutralizing Antibody Therapeutics for COVID-19. Viruses. 2021;13(4):628.
- 9. Gupta A, Gonzalez-Rojas Y, Juarez E, et al. Early Treatment for Covid-19 with SARS-CoV-2 Neutralizing Antibody Sotrovimab. N Engl J Med. 2021;385(21):1941–50.
- 10. Jayk Bernal A, Gomes da Silva MM, Musungaie DB, et al. Molnupiravir for Oral Treatment of Covid-19 in Nonhospitalized Patients. N Engl J Med. 2022;386(6):509–20.
- 11. Medicines and Healthcare products Regulatory Agency. First oral antiviral for COVID-19, Lagevrio (molnupiravir), approved by MHRA [Internet]. 2021. Available from: https://www.gov.uk/government/news/first-oral-antiviral-for-covid-19-lagevrio-molnupiravir-approved-by-mhra#:~:text=The%20antiviral%20Lagevrio%20(molnupiravir)%20is,Agency%20(MHRA)%20announ ced%20today (accessed 28 Nov 2023).
- Butler CC, Hobbs FDR, Gbinigie OA, et al. Molnupiravir plus usual care versus usual care alone as early treatment for adults with COVID-19 at increased risk of adverse outcomes (PANORAMIC): an open-label, platform-adaptive randomised controlled trial. Lancet. 2023;401:281–93.
- 13. Husereau D, Drummond M, Augustovski F, et al. Consolidated health economic evaluation reporting standards (CHEERS) 2022 explanation and elaboration: a report of the ISPOR CHEERS II Good Practices Task Force. Value Health. 2022;25(1):10–31.

- 14. Yu LM, Bafadhel M, Dorward J, et al. Inhaled budesonide for COVID-19 in people at high risk of complications in the community in the UK (PRINCIPLE): a randomised, controlled, open-label, adaptive platform trial. Lancet. 2021;398(10303):843–55.
- 15. Bhandari A, Wagner T. Self-reported utilization of health care services: Improving measurement and accuracy. Med Care Res Rev. 2006;63(2):217–35.
- Jones K, Burns A. Unit Costs of Health and Social Care 2021 [Internet]. 2022. Available from: https://www.pssru.ac.uk/project-pages/unit-costs/unit-costs-of-health-and-social-care-2021 (accessed 28 Nov 2023).
- 17. Reed J. BBC. 2021. Molnupiravir: First pill to treat Covid gets approval in UK. Available from: https://www.bbc.co.uk/news/health-59163899 (accessed 28 Nov 2023).
- 18. National Health Service. National Cost Collection for the NHS [Internet]. 2022. Available from: https://www.england.nhs.uk/national-cost-collection (accessed 28 Nov 2023).
- 19. Business Services Authority. Prescription Cost Analysis (PCA) data [Internet]. 2021. Available from: https://www.nhsbsa.nhs.uk/prescription-data/dispensing-data/prescription-cost-analysis-pca-data (accessed 28 Nov 2023).
- 20. Office for National Statistics. Employee earnings in the UK: 2022 [Internet]. 2022. Available from: https://www.ons.gov.uk/employmentandlabourmarket/peopleinwork/earningsandworkinghours/bulletins/annualsurveyofhoursandearnings/2022 (accessed 28 Nov 2023).
- 21. Herdman M, Gudex C, Lloyd A, et al. Development and preliminary testing of the new five-level version of EQ-5D (EQ-5D-5L). Qual Life Res. 2011;20(10):1727–36.
- 22. National Institute for Health and Care Excellence. NICE health technology evaluations: the manual [Internet]. 2022. Available from: https://www.nice.org.uk/process/pmg36/chapter/introduction-to-health-technology-evaluation (accessed 28 Nov 2023).
- 23. Hernandez Alava M, Pudney S, Wailoo A. Estimating the relationship between EQ-5D-5L and EQ-5D-3L: results from an English Population Study [Internet]. Policy Research Unit in Economic Evaluation of Health and Care Interventions. Universities of Sheffield and York. 2020. Available from: https://nicedsu.sites.sheffield.ac.uk/methods-development/mapping-eq-5d-5l-to-3l (accessed 28 Nov 2023).
- 24. Drummond MF, Sculpher MJ, Claxton K, Stoddart GL, Torrance GW. Methods for the economic evaluation of health care programmes. Vol. 3. Oxford University Press; 2005. 379 p.
- 25. Faria R, Gomes M, Epstein D, White IR. A Guide to Handling Missing Data in Cost-Effectiveness Analysis Conducted Within Randomised Controlled Trials. Pharmacoeconomics. 2014;32(12):1157–70.
- 26. Rubin D. Multiple imputation for nonresponse in surveys. New York: John Wiley & Sons, Ltd; 1987.
- 27. Honaker J, King G, Blackwell M. Amelia II: A Program for Missing Data. 2018.
- 28. Blankers M, Koeter MWJ, Schippers GM. Missing data approaches in eHealth research: Simulation study and a tutorial for nonmathematically inclined researchers. J Med Internet Res. 2010;12(5):e54.
- 29. White IR, Royston P, Wood AM. Multiple imputation using chained equations: Issues and guidance for practice. Stat Med. 2011;30(4):377–99.
- 30. R Core Team. R: A Language and Environment for Statistical Computing [Internet]. Vienna, Austria: R Foundation for Statistical Computing; 2022. Available from: https://www.R-project.org Methods for the economic evaluation of health care programmes
- 31. National Institute for Health and Care Excellence. Judging whether public health interventions offer value for money [Internet]. 2013. Available from: https://www.nice.org.uk/advice/lgb10/chapter/judging-the-cost-effectiveness-of-public-health-activities Methods for the economic evaluation of health care programmes

- 32. Claxton K, Martin S, Soares M, et al. Methods for the estimation of the National Institute for Health and Care Excellence cost-effectiveness threshold. Health Technol Assess (Rocky). 2015;19(14):1–504.
- 33. Gbinigie O, Ogburn E, Allen J, et al. Platform adaptive trial of novel antivirals for early treatment of COVID-19 In the community (PANORAMIC): protocol for a randomised, controlled, open-label, adaptive platform trial of community novel antiviral treatment of COVID-19 in people at increased risk of more severe disease. BMJ Open. 2023;13(8):e069176.
- 34. Australian Government Department of Health and Aged Care. Coronavirus (COVID-19) Use of Lagevrio (molnupiravir) in residential aged care [Internet]. 2022. Available from: https://www.health.gov.au/resources/publications/coronavirus-covid-19-use-of-lagevrio-molnupiravir-in-residential-aged-care (accessed 28 Nov 2023).
- 35. Goswami H, Alsumali A, Jiang Y, et al. Cost-Effectiveness Analysis of Molnupiravir Versus Best Supportive Care for the Treatment of Outpatient COVID-19 in Adults in the US. Pharmacoeconomics. 2022;40(7):699–714.
- 36. Jo Y, Kim SB, Radnaabaatar M, et al. Model-based cost-effectiveness analysis of oral antivirals against SARS-CoV-2 in Korea. Epidemiol Health. 2022;44. (accessed 28 Nov 2023).
- Wai AKC, Chan CY, Cheung AWL, et al. Association of Molnupiravir and Nirmatrelvir-Ritonavir with preventable mortality, hospital admissions and related avoidable healthcare system cost among high-risk patients with mild to moderate COVID-19. Lancet Reg Health West Pac. 2023;30:100602.
- 38. Exchange Rates UK. US Dollar to British Pound Spot Exchange Rates for 2022 [Internet]. 2023. Available from: https://www.exchangerates.org.uk/USD-GBP-spot-exchange-rates-history-2022.html (accessed 28 Nov 2023).

FIGURES

Figure 1. Base-case analysis of molnupiravir with usual care versus usual care using (A) 95% confidence ellipse on the cost-effectiveness plane, (B) net monetary benefit (NMB) with 95% confidence interval, and (C) cost-effectiveness acceptability curve



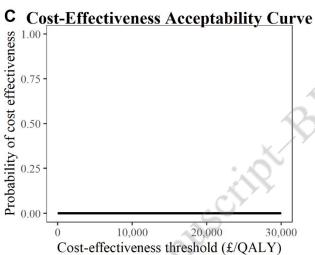
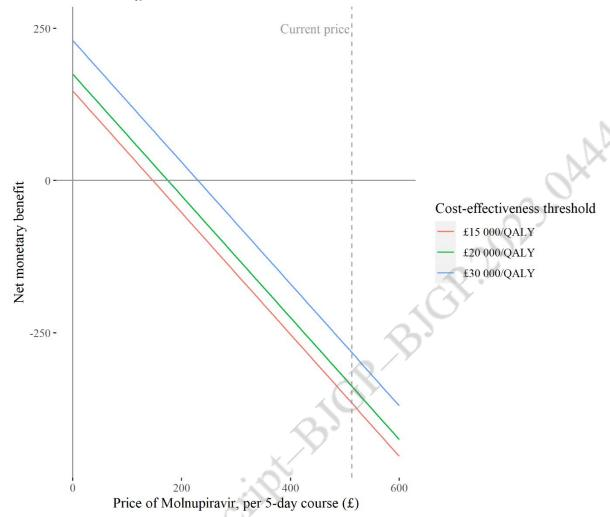


Figure 2. Threshold analysis of the price of a course of molnupiravir for it to be cost-effective at the range of cost-effectiveness thresholds



TABLES

Table 1. Incremental cost-effectiveness of molnupiravir with usual care versus usual care over six months of base case, sensitivity,

selected subgroup and post-hoc subgroup analyses, in 2020/21£ prices

9	Molnupiravir: M Usual care, n	Mean cost (SE)		Incremental cost (bootstrap 95% CI)	Mean QALYs (SE)		Incremental QALYs (bootstrap 95% CI)	ICER, £/QALY	Probability of molnupiravir being cost-effective at specified cost-effectiveness threshold		
		Molnupiravir	Usual care		Molnupiravir	Usual care			£15 000	£20 000	£30 000
Base case analysis*	12 821:12 962	1 808 (1.5)	1 359 (1.5)	449 (445 to 453)	0.4136 (0.0004)	0.4080 (0.0004)	0.0055 (0.0044 to 0.0067)	81 190 (NE quad)	<0.001	< 0.001	< 0.001
Sensitivity analyses*		×	/.								
Societal perspective	12 821:12 962	2 202 (2.6)	1 861 (2.6)	341 (334 to 348)	0.4136 (0.0004)	0.4080 (0.0004)	0.0055 (0.0044 to 0.0067)	61 714 (NE quad)	<0.001	<0.001	<0.001
Complete cases	7 822:6 984	1 385 (2.8)	800 (3.0)	586 (578 to 594)	0.4197 (0.0006)	0.4180 (0.0006)	0.0017 (0.0001 to 0.0034)	340 986 (NE quad)	< 0.001	< 0.001	<0.001
Subgroup analyses*	. ^	5									
Age with 80 years old as cut-off											
Less than 80 years old	12 562:12 690	1 793 (1.3)	1 340 (1.3)	454 (450 to 457)	0.4142 (0.0004)	0.4088 (0.0004)	0.0054 (0.0043 to 0.0065)	83 838 (NE quad)	<0.001	<0.001	<0.001
80 years old and above	259:272	2 524 (26.2)	2 276 (27.3)	248 (176 to 322)	0.3812 (0.0038)	0.3715 (0.0036)	0.0097 (-0.0006 to 0.020)	25 521 (NE quad)	0.39	0.44	0.54
Immune disorders											
No	11 696:11 892	1 730 (0.8)	1 308 (0.8)	422 (419 to 424)	0.4168 (0.0004)	0.4106 (0.0004)	0.0063 (0.0052 to 0.0074)	67 052 (NE quad)	<0.001	<0.001	<0.001
Yes	1 125:1 070	2 621 (2.2)	1 927 (2.8)	694 (686 to 701)	0.3793 (0.0017)	0.3799 (0.0017)	-0.00057 (-0.0052 to 0.0042)	dominated (NW quad)	<0.001	<0.001	<0.001
No. of dose of vaccination											
0	143:132	2 197 (27.0)	1 569 (29.4)	628 (550 to 704)	0.3760 (0.0037)	0.3750 (0.0042)	0.001 (-0.0099 to 0.012)	610 155 (NE quad)	0.012	0.022	0.052
1	87:88	2 548 (46.7)	1 576 (45.4)	972 (846 to 1 097)	0.3760 (0.0059)	0.3734 (0.0049)	0.0026 (-0.013 to 0.018)	378 798 (NE quad)	0.020	0.028	0.053
2	519:458	2 206 (14.6)	1 759 (16.5)	448 (405 to 492)	0.3793 (0.0023)	0.3760 (0.0025)	0.0033 (-0.0033 to 0.0099)	134 388 (NE quad)	0.015	0.025	0.059
3	11 836:12 044	1 772 (1.3)	1 330 (1.3)	443 (439 to 446)	0.4163 (0.0004)	0.4101 (0.0004)	0.0062 (0.0051 to 0.0074)	70 839 (NE quad)	< 0.001	<0.001	<0.001
4+	236:240	2 196 (26.4)	1 871 (28.5)	325 (251 to 401)	0.3855 (0.0037)	0.3962 (0.0035)	-0.011 (-0.021 to -0.0007)	dominated (NW quad)	0.091	0.077	0.059
NHS priority category (%)			, ,					•			
Category 2: Aged ≥80	259:272	2 524 (16.4)	2 276 (16.6)	248 (201 to 294)	0.3812 (0.0039)	0.3715 (0.0037)	0.0097 (-0.0009 to 0.020)	25 521 (NE quad)	0.39	0.44	0.54

	Molnupiravir: Usual care, n	Mean cost (SE)		Incremental cost (bootstrap 95% CI) Mean QALYs (SE)		Incremental QALYs (bootstrap 95% CI)	ICER, £/QALY	Probability of molnupiravir being cost-effective at specified cost-effectiveness threshold			
		Molnupiravir	Usual care	10 °	Molnupiravir	Usual care			£15 000	£20 000	£30 000
Category 3: Aged ≥75 and <80	540:577	1 651	1 432	219	0.4165	0.4083	0.0082	26 787	0.28	0.37	0.55
		(4.9)	(4.8)	(206 to 233)	(0.0015)	(0.0015)	(0.0039 to 0.013)	(NE quad)			
Post-hoc subgroup analysis*	799:849	1 934	1 702	232	0.4050	0.3965	0.0085	27 129	0.26	0.36	0.55
		(12.2)	(12.1)	(199 to 265)	(0.00167)	(0.00163)	(0.0039 to 0.013)	(NE quad)			

ICER: Incremental cost-effectiveness ratio, NE: North-east, NW: North-West, QALY: Quality-adjusted life-year, quad: quadrant of the cost-effectiveness plane

^{*}All base case, sensitivity and subgroup analyses were adjusted using age, vaccination status and comorbidity unless stated otherwise. Post-hoc subgroup analysis and age groups were adjusted by vaccination status and comorbidity. NHS priority category was adjusted by age and vaccination status. Number of doses of vaccination was adjusted by age and comorbidity.